

Kansas Juvenile Justice Workgroup

Charge to the Workgroup

"In developing proposals for reform, the group's priorities will be to:

- Promote public safety and hold juvenile offenders accountable
- Control taxpayer costs
- Improve outcomes for youth, families, and communities in Kansas.

The Workgroup's recommendations will be used as the foundation for statutory, budgetary and administrative changes during the 2016 legislative session."

Governor	Senate President	Senate Minority Leader
Brownback	Wagle	Hensley
Chief Justice Nuss	House Speaker Merrick	House Minority Leader Burroughs

Workgroup Process & Timeline

July-August

- Data Analysis
- System
 Assessment

September

- Policy Development
- Subgroups

October

- Subgroups
- Policy Consensus

November

Final Report

Stakeholder Engagement

Stakeholder Roundtables

Completed

- Intake (8/11)
- Diversion (8/11)
- Community Corrections (8/11)
- JO and CINC youth (8/11)
- Prosecutors (8/12)
- Education (8/18)
- Law Enforcement (8/18)

Pending

- Court Services (8/20)
- JCF Staff (8/20)
- YRC Staff (8/20)
- JO and CINC youth (8/20)
- JDC Staff (8/20)
- Youth Advocates (8/20)
- Victims (TBD)
- Judges (8/24, 25, 26, 27)
- Defense (TBD)
- Providers (8/27)
- Parents/Families (TBD)

Kansas Juvenile Justice System Assessment Pt. 2

System assessment and data analysis sources

System Assessment Sources

Interviews/Meetings

- Juvenile Services Division, Kansas Department of Corrections (KDOC)
- Kansas Judicial Branch, Office of Judicial Administration (OJA)
- Kansas Department for Aging and Disability Services (KDADS)
- Kansas Department for Children and Families (DCF)
- Other Stakeholders: Workgroup Members, Prosecutors, Defense Attorneys, Law Enforcement, Chief Judges, and Education

Documents Reviewed

- KDOC, KDADS, DCF, and OJA Documents
- Kansas Juvenile Code
- Kansas Code for Care of Children

Data Reviewed

Agency and Court Data

- DCF Annual Reports, FY 2011-2015
- OJA Court Services Aggregate Data, FY 2004-2014
- KDOC Client Level Data, FY 2004-2014

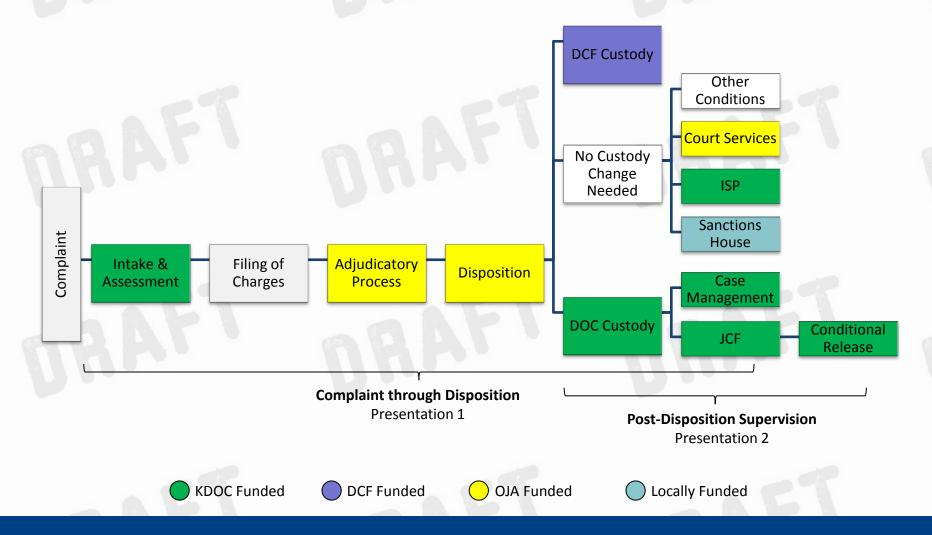
Surveys

- Chief Court Services Officers and Court Services Officers
 - 99 respondents from 64 counties and 23 judicial districts, including 14 Chief Court Service Officers
- Community Corrections Officers: Intensive Supervision Probation and Case Management
 - ➤ 153 respondents from 83 counties

Data analysis methodology

- Court Services data analysis based on OJA aggregate reports
 - Average length of supervision estimates based on standing population and new cases
 - Data does not distinguish CINC-NAN from CINC or JO misdemeanor from JO felony case types
- DCF data analysis based on annual reports
 - Focus on removals due to Child In Need of Care- Non Abuse and Neglect (CINC-NAN) truancy, runaway, and child behavior problem
 - Crossover youth data analysis pending
- KDOC data analysis examines ISP, Case Management, and JCF populations
 - Each section first breaks down youth trends based on the first placement on that KDOC case
 - For subsequent analyses, include all youth who have been on that form of supervision/placement during their KDOC supervision period
 - Show FY releases based on year the youth's case was closed (not the year the youth exited that form of supervision/placement)

Juvenile Justice System Structure



Overall Key Takeaways from Part 1

Decision-making:

- Decision-makers have some information to inform decisions but few guidelines and little specialized training
- Opportunity for early intervention exists through intake referral to communitybased services and immediate intervention programs
- Funding is not aligned with control and accountability

Youth Flow:

- Consistent with national trends, Kansas has seen large declines in youth arrests of 52% over the past 10 years
- Counties show wide variation in how youth flow into and through the system
- JO filings decreased 42% while CINC filings increased 23% since 2004
- On first disposition to KDOC, 38% of youth are placed out of home; 55% decline in youth placed out of home on first KDOC disposition since 2004
- Declines in first disposition to ISP not as large as Case Management or JCF over the past 10 years
- First disposition to ISP and Case Management are about 2/3 misdemeanors, while first disposition to JCF is nearly all felonies
- For all disposition types, more than 90% of youth have 2 or fewer prior adjudications

Presentation Outline

- Youth Supervision and Costs
- Service Delivery to Kansas Youth
- Supervision of Youth in the Community
 - Court Services Supervision (JO/CINC and CINC-NAN)
 - Intensive Supervision Probation (JO)
- Removal of Youth from the Home
 - KDOC out of home standing population
 - Post-adjudication detention
 - Non-secure out of home placements:
 - Case Management (JO)
 - DCF Placement (CINC-NAN truancy, runaway and child behavior problem)
 - Juvenile Correctional Facility

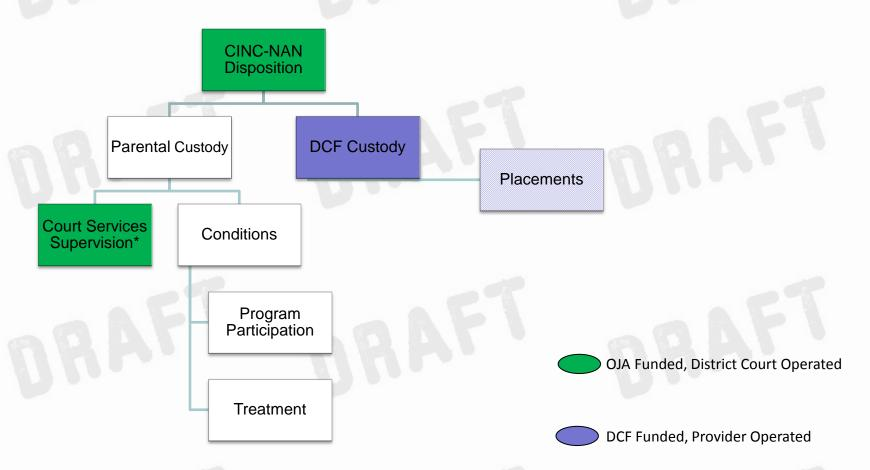
DRAFT DRAFT DRAFT

DRAFT DRAFT

Youth Supervision and Costs

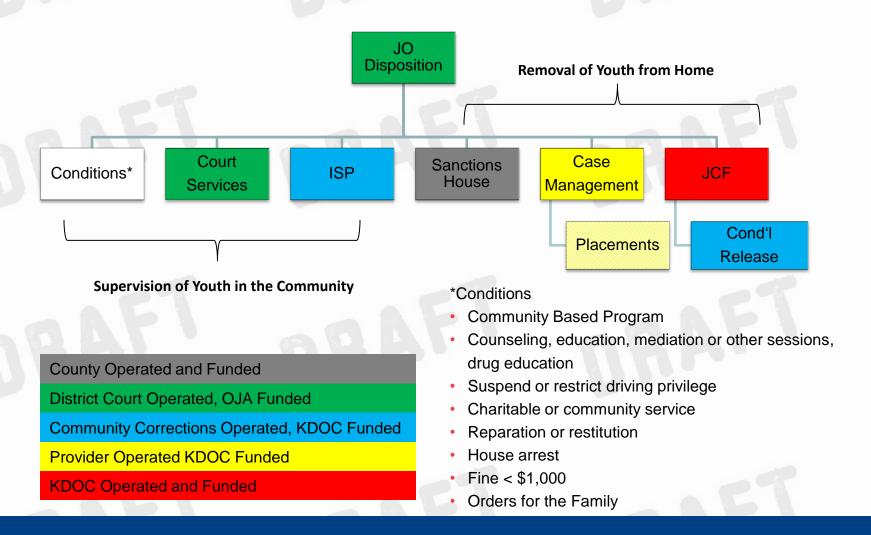
Community vs. Residential Placement

Choice among CINC-NAN dispositions primarily guided by judicial discretion



^{*} Not all counties use Court Services supervision for CINC-NAN cases

Choice among JO disposition options primarily guided by judicial discretion



No statutory criteria clearly define distinction between Court Services and intensive supervision probation (ISP)

KSA 38-2361: The court may "place the juvenile on probation through court services or community corrections for a fixed period, subject to terms and conditions the court deems appropriate consistent with juvenile justice programs in the community"

Court Services Probation

Funded by OJA

Local oversight by Chief Court Services Officer (CCSO)

Court Services Officer (CSO) supervises youth

Supervise JO cases; some supervise CINC and CINC-NAN cases

Community Corrections Probation (ISP)

Funded by KDOC

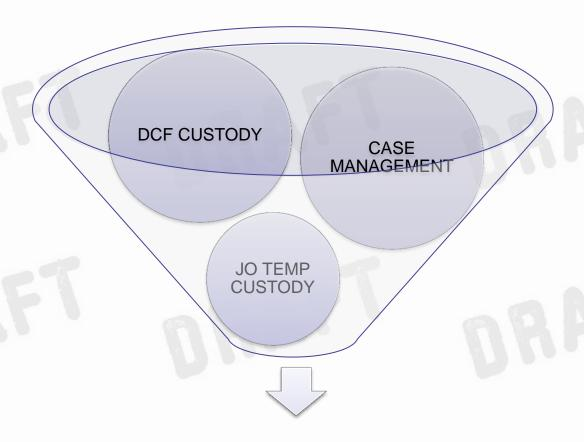
Local oversight by Community Corrections
Director

Community Corrections Officer (CCO) supervises youth

Supervise JO cases

May also provide pre-adjudication and pre-disposition supervision

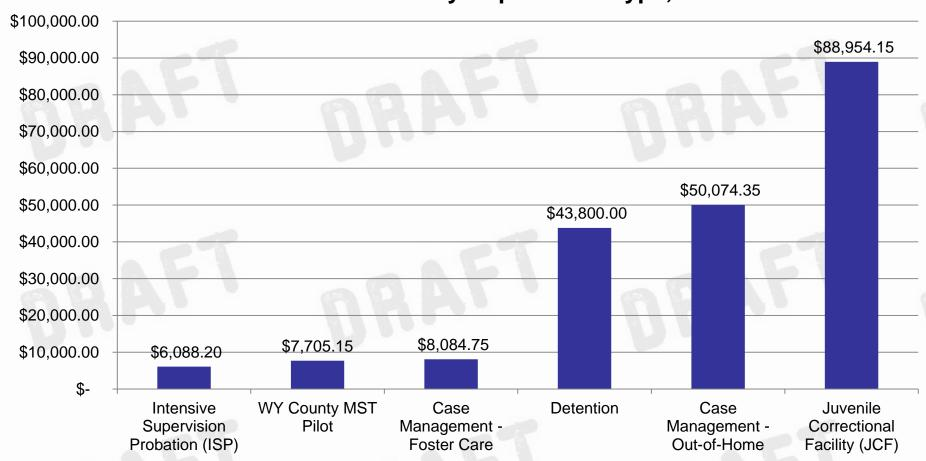
Same types of facilities, and sometimes shared buildings, house youth on KDOC Case Management and in DCF custody



YRCII, PRTF, Foster Care, Detention, Shelter Care

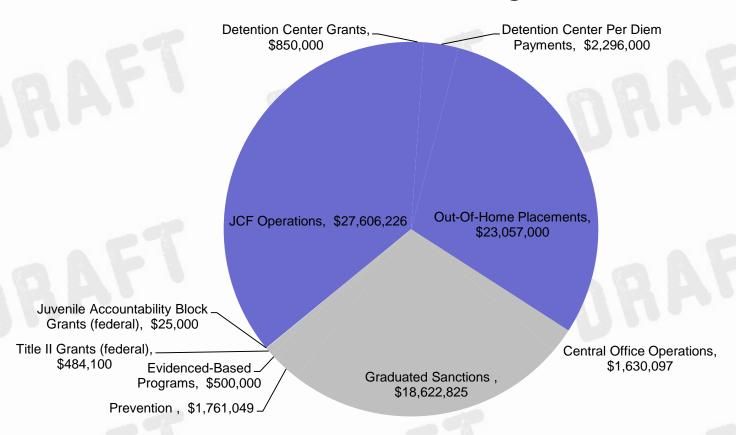
Out of home placement costs far exceed cost of community supervision

Annual Cost Per Youth by Supervision Type, FY2014



More than 2/3 of KDOC Juvenile Services budget spent on out of home placements and JCF operations

KDOC Juvenile Services Budget, FY 2016



Youth Supervision and Costs Key Takeaways

Decision-making:

- No statutory criteria distinguish Court Services Probation from ISP
- Judge's determination regarding which type of probation supervision to utilize for each youth is not guided by statute
- The same types of non-secure facilities, and at times the same facilities, are used for CINC and JO youth placed out of home

Youth flow:

- The annual cost of case management for a youth is over 8x more than the annual cost of ISP
- The majority of the KDOC budget is spent on out of home placements
 - Less than 1/4 is spent on community supervision

Other?

Service Delivery to Youth

Access to services for Kansas youth nearly identical regardless of court involvement, type of supervision, or non-secure placement

KDADS

- Oversees 26 Community Mental Health Centers (CMHCs) throughout the state that provide mental health and substance abuse services
- Oversees PRTFs (Psychiatric Residential Treatment Facilities)
- · State and Medicaid funded

DCF

- Family Services: connections to community resources
- Family Preservation: intensive in home therapeutic services
- · State funded

Private Providers

- Substance abuse and mental health services
- Self-pay
- · Some may accept Medicaid

*All may be accessed with or without court referral.

**Subsidized funding for some services may be dependent on court order.

The Youth Level of Services Case Management Inventory (YLS-CMI) measures risk factors, criminogenic needs for JO youth

YLS-CMI Domains

Static Risk Factors

Prior and Current Offenses

* Static risk factors: characteristics related to recidivism that cannot change

Dynamic Risk Factors (Criminogenic Needs)

Peers

Attitudes/Orientation

Leisure/Recreation

Personality/Behavior

Substance Use

Education

Family

^{**} Criminogenic needs: characteristics related to recidivism that can change

Service Delivery to Youth Key Takeaways

Decision-making:

- The YLS-CMI risk and needs assessment tool is intended to inform decisions regarding service delivery for JO youth by identifying criminogenic needs that can be addressed through services
- Substance abuse services, mental health services, and family services can be accessed without court referrals or intervention
- Subsidized funding for some services may be dependent on court order

Youth flow:

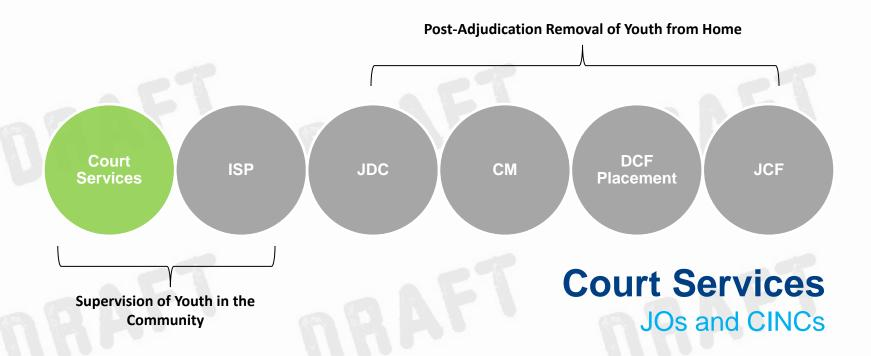
 Youth are referred to the same services in the community regardless of whether they are on community supervision or are in a non-secure placement though DCF custody or KDOC Case Management

Other?



Post-Adjudication Community Supervision

Court Services and ISP



Some statutory criteria guide decision-making by CSOs, but discretion remains broad

Probation Length

- Court sets term of supervision
- No cap on length of probation apart from age of jurisdiction
- No limit on number of extension requests or grants

Terms and Conditions

- Terms and conditions set by court order
- Assessments may be used but need not always be used

Incentives and Sanctions

- No statewide graduated incentives/sanctioning guide
- Survey: Fewer than half of CSOs reported using written guidelines to determine how to sanction youth

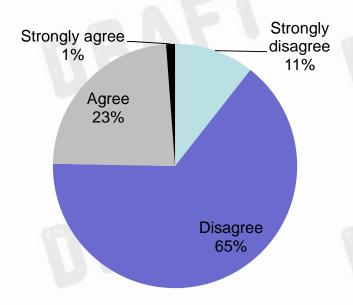
Modification or Termination of Probation

- Court hearing may be requested at any time to modify sentence
- Survey: CCSOs report that process for early termination is inconsistent across judicial districts
- Survey: Early termination generally not possible if financial obligations have not been fulfilled

Court Services
Surveys: Services Delivery

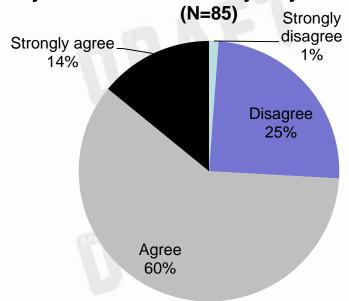
More than 3/4 of CSOs report that there are not enough services available to address youth needs appropriately

There are enough services to meet the needs of youth on my Court Services probation caseload (N=85)



Nearly 3/4 of CSOs report that existing community-based services are too costly for youth to access

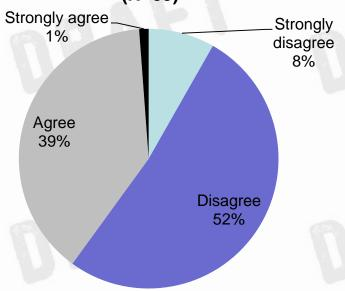
The services available in the community for youth on my caseload are too costly for youth to access



SURVEY NOTE: Chief CSOs report having no OJA funding for services. Funding from OJA is only for supervision.

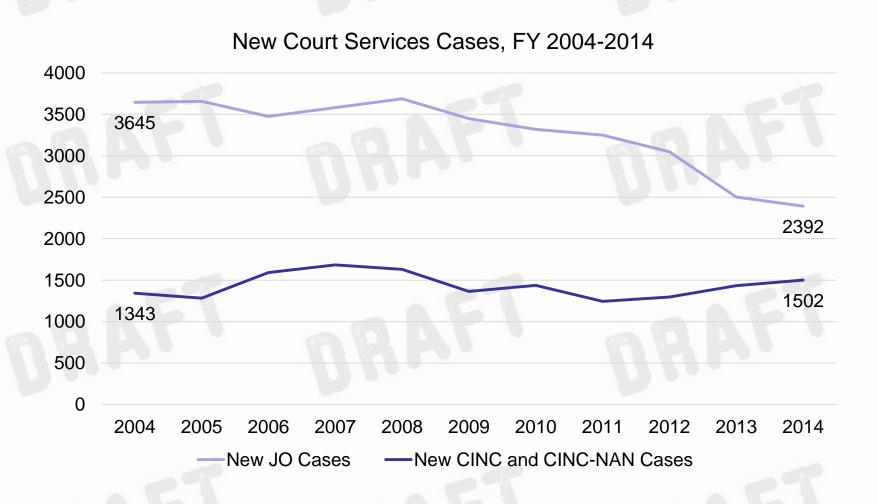
60% of CSOs report long waitlists for access to existing community-based services

The services available in the community for youth on my caseload are timely (no long waitlists)
(N=85)



Court Services Data

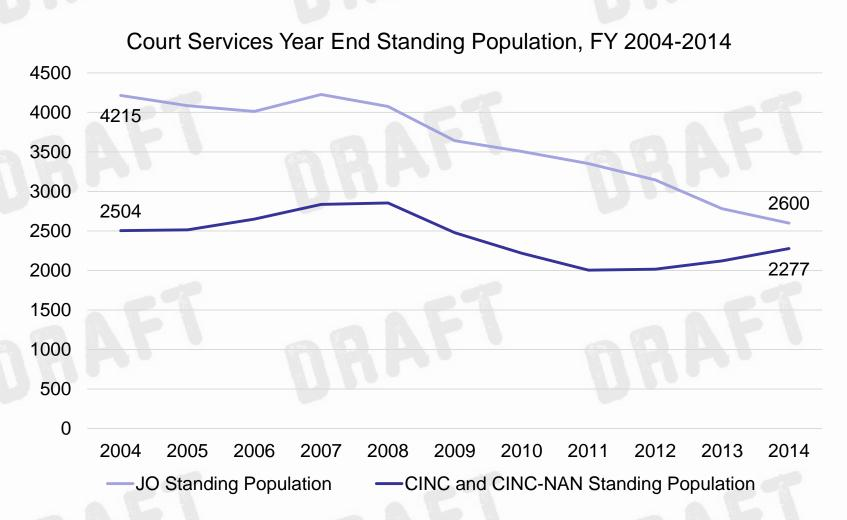
12% increase in CINC and CINC-NAN cases, 34% decrease in JO cases



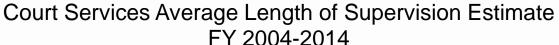
Sedgwick, Shawnee and Wyandotte account for 86% of new CINC and CINC-NAN cases on Court Services supervision

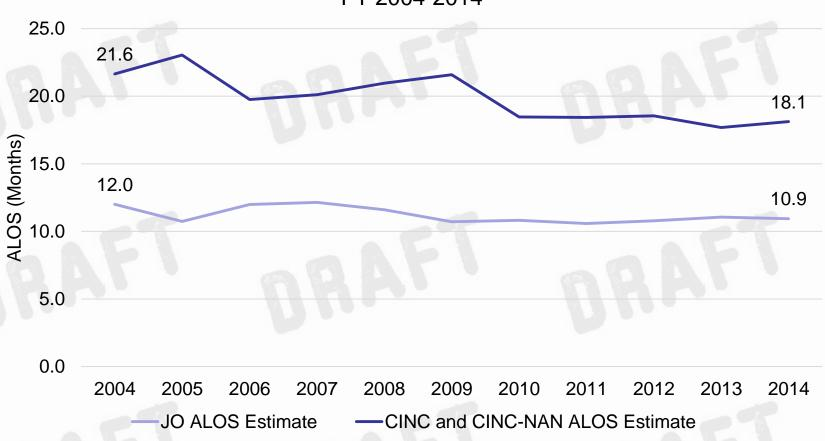
Counties with New CINC and CINC-NAN Court Services Cases, FY 2014	Number of New CINC and CINC-NAN Cases FY 2014
Sedgwick	621
Shawnee	370
Wyandotte	294
Crawford	82
Reno	79
Cherokee	20
Johnson	15
Lyon	11
Cowley	7
Butler	1
Chase	1
Ellis	1

38% decrease in JO, 9% decrease in CINC and CINC-NAN Court Services population

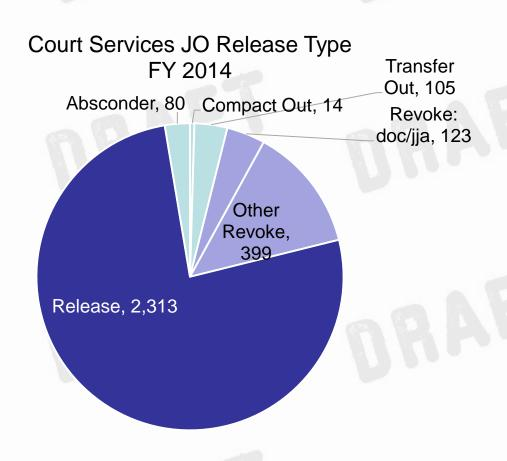


CINC and CINC-NAN supervision 7 months longer than JO supervision on Court Services





17% of JO Court Services releases are revocations



Court Services Key Takeaways

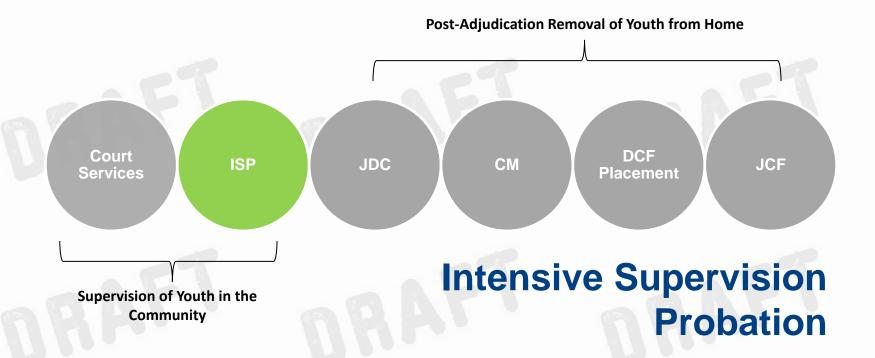
Decision-making:

- No statutory guidance for judicial decisions on length of Court Services supervision
- CSOs have broad discretion in supervision practices
- Criteria for termination of supervision varies by district
- Termination requires meeting multiple conditions and approval from multiple parties
- Limited services available to meet the needs of Court Services youth

Youth Flow:

- CINC and CINC-NAN youth are supervised 7 months longer than JO youth on Court Services
- 17% of JO youth released from Court Services supervision are revoked to ISP, detention, or KDOC custody

Other?



Some statutory criteria and KDOC standards guide decisionmaking by ISP officers, but discretion remains broad

Length of Probation

- Court sets term of supervision
- No cap on length of probation apart from age of jurisdiction
- No limit on number of extension requests or grants

Terms and Conditions

- Terms and conditions set by court order
- KDOC: Six levels of supervision based on assessment of risk and need
- KDOC: Service referral based on assessment

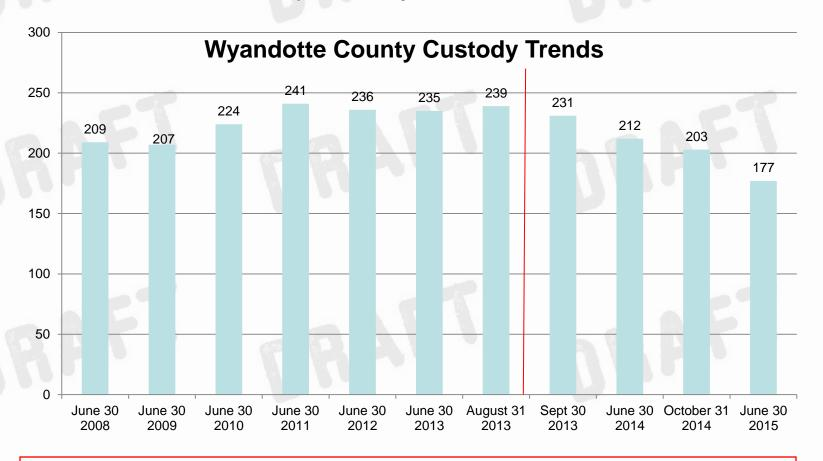
Incentives and Sanctions

- No statewide graduated incentives/sanctioning guide
- Survey: Over 1/3 of ISP officers do not use written guidelines to inform sanctioning decisions for technical violations

Modification or Termination of Probation

- Hearing may be requested at any time to modify sentence
- Survey: CCOs reported that early termination only possible with sign-off from either the judge, or judge and prosecutor
- Survey: CCOs reported that early termination generally not possible if financial obligations have not been fulfilled

Out of home placement down 26% in Wyandotte County since launch of MST pilot for youth on ISP

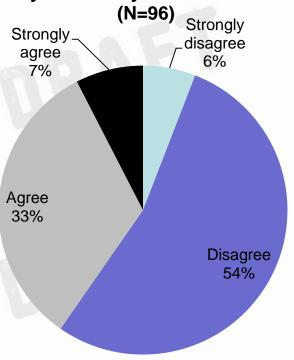


Wyandotte County launched Multi-Systemic Therapy (MST) pilot in September 2013

Intensive Supervision Probation
Surveys: Service Delivery

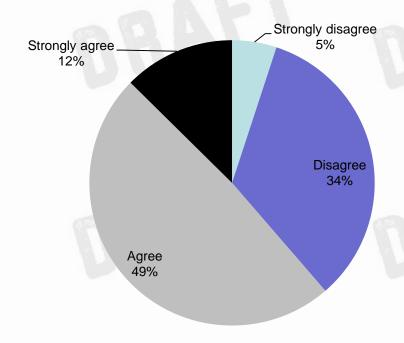
60% of ISP Officers (CCOs) report that there are not enough services available to meet youth needs





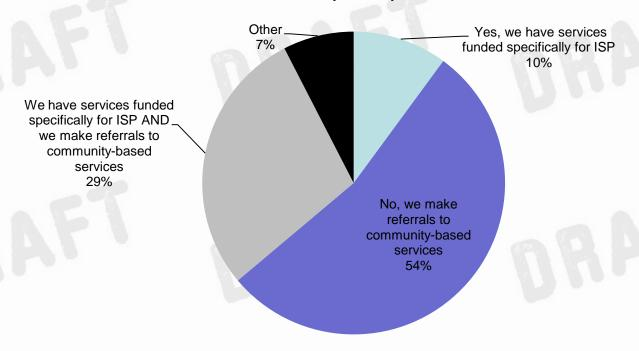
61% of CCOs report that existing services in the community to youth on ISP are too costly for youth to access

The services available in the community for youth on my ISP caseload are too costly for youth to access (N=119)



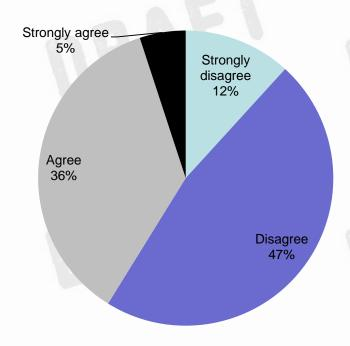
More than half the CCOs report no funding for services specifically for ISP youth

Does your office provide funding for services (other than supervision)? (N=119)



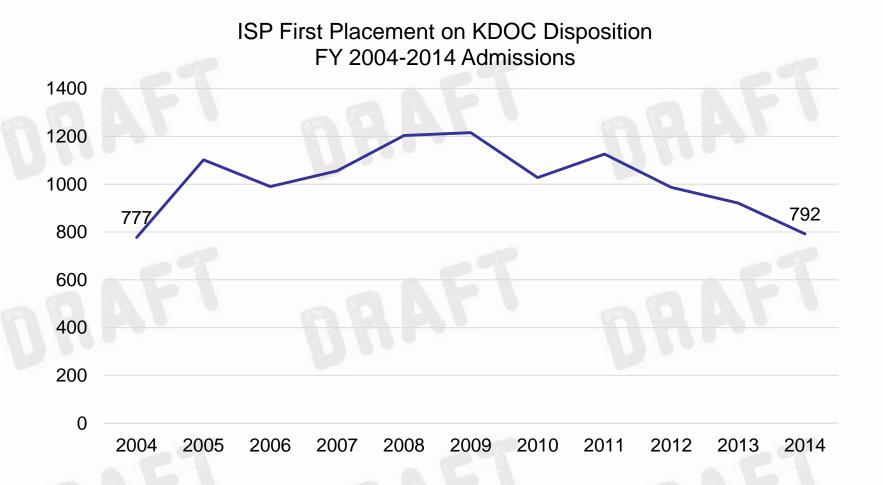
59% of CCOs report that services available in the community for youth on ISP are not timely

The services available in the community for youth on my ISP caseload are timely (no long waitlists)
(N=119)

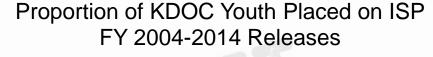


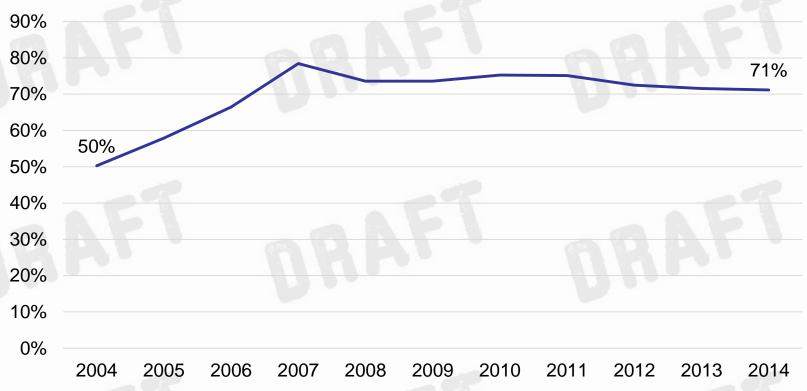
Intensive Supervision Probation

2% increase in number of youth placed on ISP first, despite decline since 2011

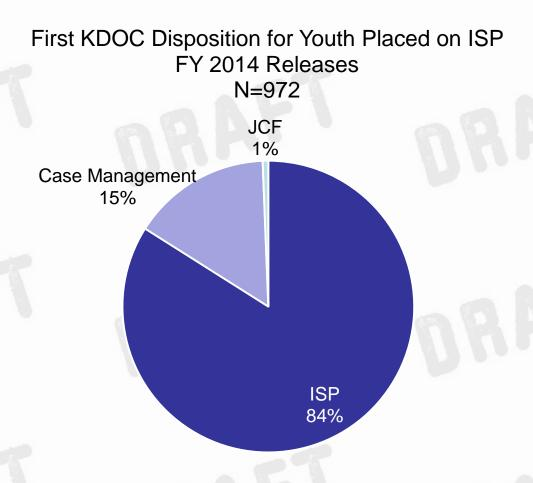


Large increase in proportion of KDOC youth placed on ISP

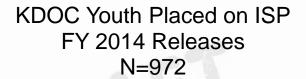


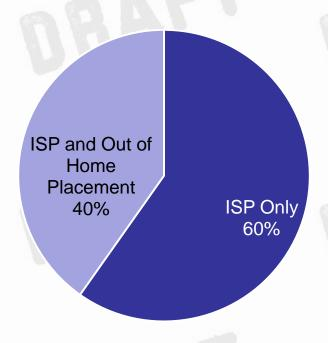


16% of youth placed on ISP were on Case Management or JCF first

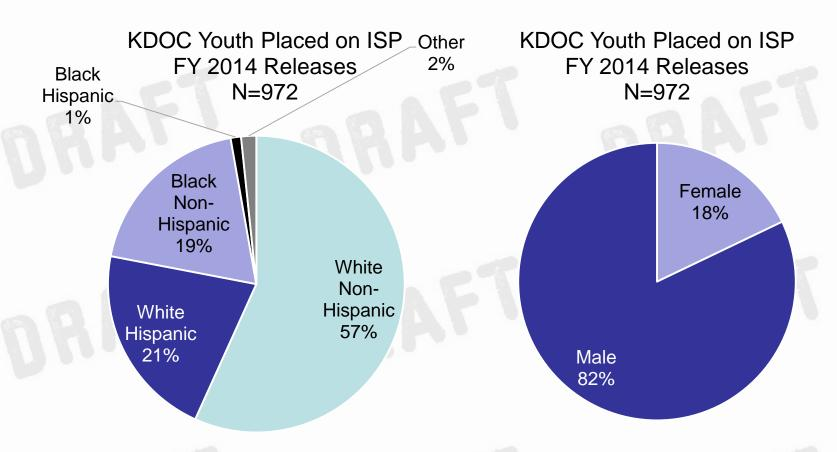


40% of youth placed on ISP also go out of home



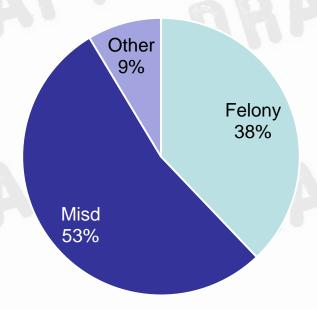


Youth placed on ISP are 82% male, 57% white non-Hispanic

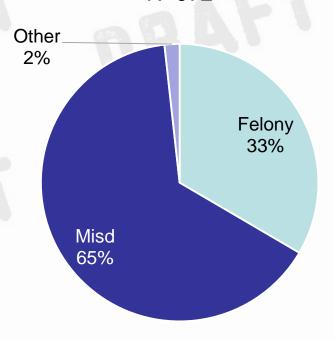


Increasing proportion of misdemeanants placed on ISP

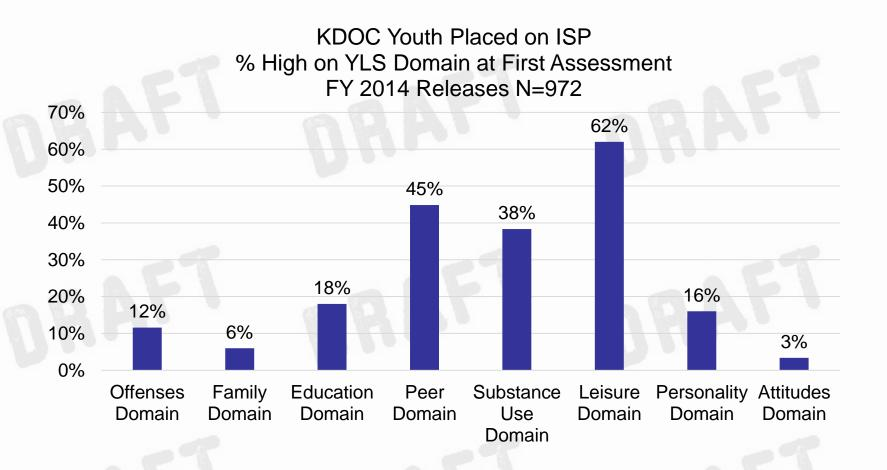
KDOC Youth Placed on ISP FY 2004 Releases N=922



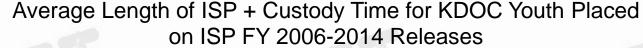
KDOC Youth Placed on ISP FY 2014 Releases N=972

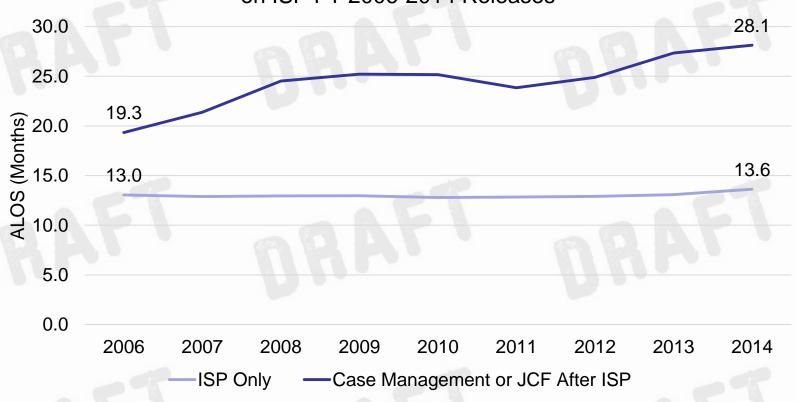


For ISP, lowest proportion of youth are high on family, attitudes domains



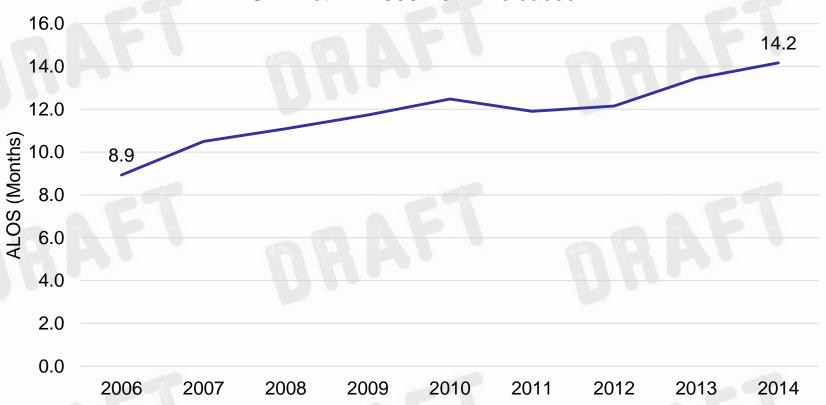
Youth who are placed on Case Management or JCF after ISP stay on KDOC supervision more than 14 months longer than youth who are only on ISP





Youth who go out of home after ISP stay out of home 14 months on average, up 59% since 2006

Average Length of Stay Out of Home for KDOC Youth Placed on ISP First FY 2006-2014 Releases



ISP Key Takeaways

Decision-making:

- No statutory guidance for judicial decisions on length of ISP supervision
- Limited KDOC standards guide supervision practices
- Limited services available to meet the needs of ISP youth
- Local ISP officers have broad discretion in supervision practices
- Criteria for termination of supervision varies by district
- Termination requires meeting multiple conditions and approval from multiple parties

Youth Flow:

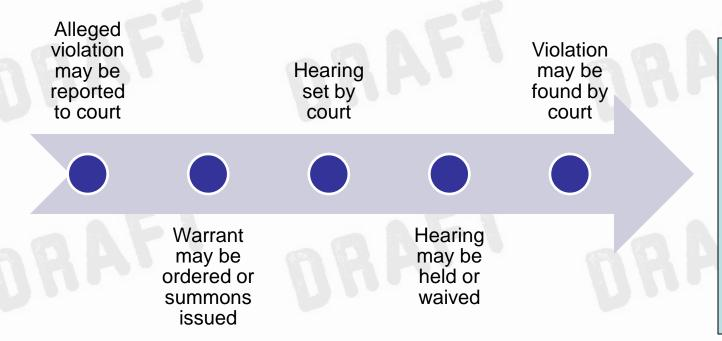
- 16% of youth placed on ISP were on Case Management or JCF first
- Increasing proportion of misdemeanants placed on ISP
- Low proportion of youth score high on family, attitudes needs
- 40% of ISP youth also go out of home
- Youth who go out of home after ISP average 14 months out of home, up
 59% since 2006

Other?

Violations and Revocations

Technical, New Law Violations, EJJ

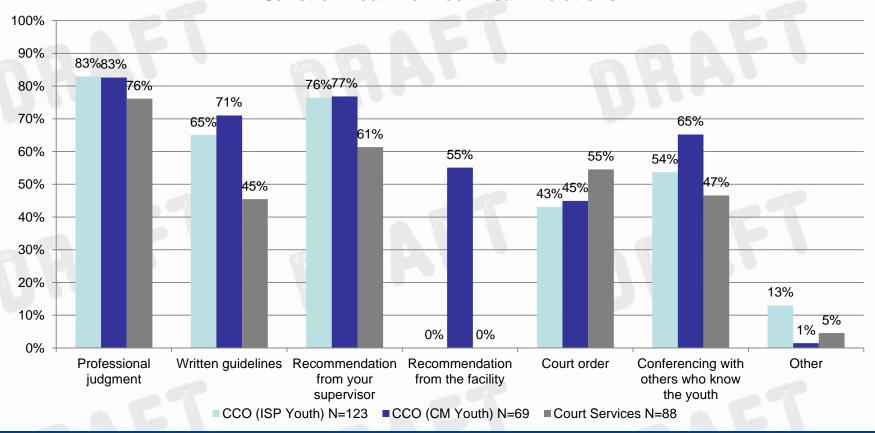
Responses to violations under court or community corrections' supervision largely discretionary



If violation found, terms of supervision may be extended or modified, or the court may enter any other sentence

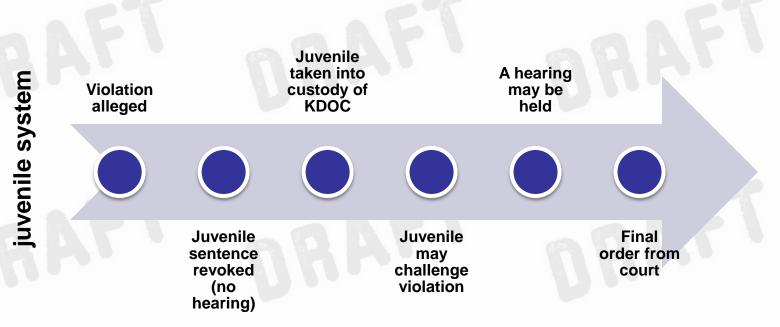
When surveyed, CSOs and CCOs reported that factors guiding decision-making around technical violations lack uniformity

Factors that CSOs and CCOs Report Guide their Decisions about How to Sanction Youth for Technical Violations

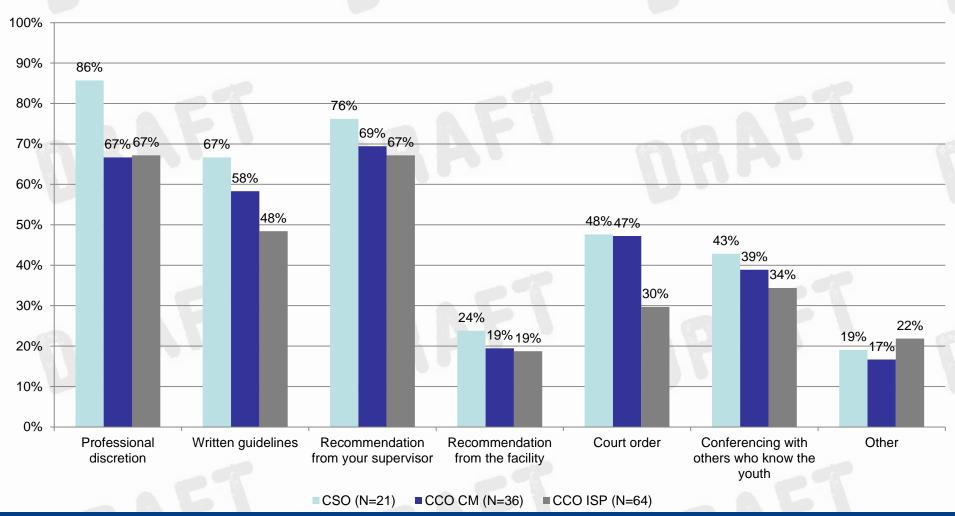


adult system

For EJJ, an apparent violation can lead to revocation of the juvenile sentence and imposition of the adult sentence



When surveyed, CSOs and CCOs indicated that reporting of EJJ violations is inconsistent and lacks uniform guidelines



Violations and Revocations Key Takeaways

Decision-making:

- No structure to guide CSOs or CCOs on responses to technical violations of supervision
- When youth's supervision is revoked, all the original disposition options are available at resentencing
- When an EJJ violation is alleged, burden is on youth to request a hearing after adult sentence has been imposed
- Reporting of EJJ violations is inconsistent and lacks uniform guidelines
- Other?

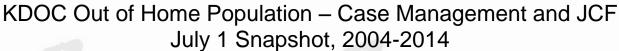


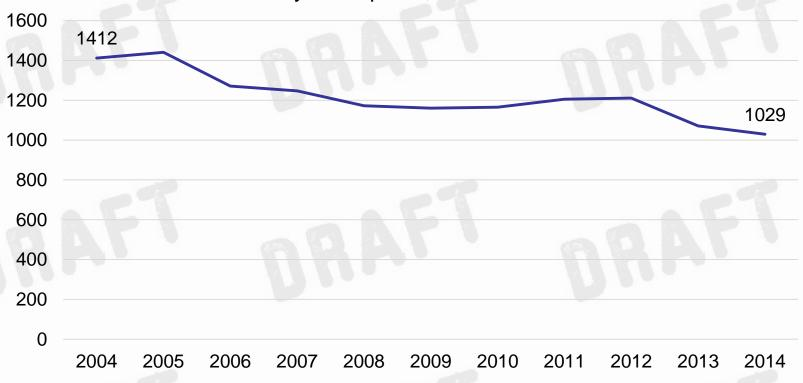
Removing Youth From The Home (Post-Adjudication)

Out of Home Standing Population, Detention, Case Management, DCF Placements, JCF DRAFT DRAFT DRAFT

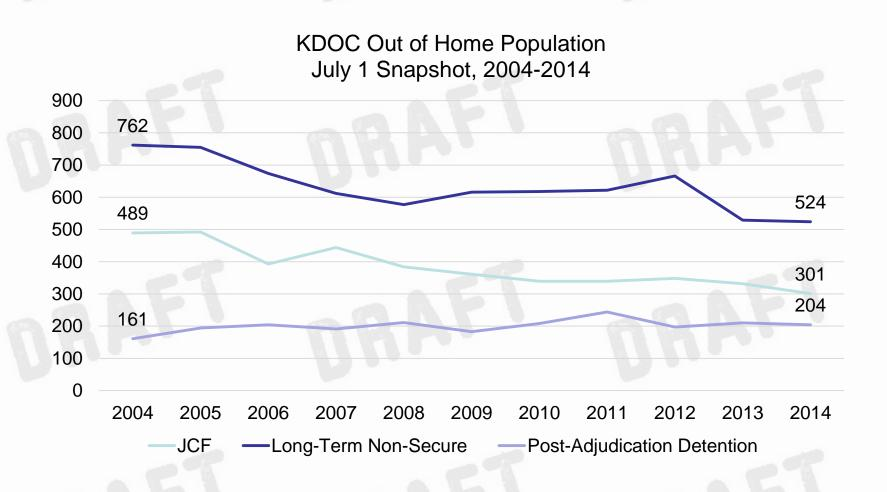
KDOC Out of Home Standing Population
Data

Total KDOC out of home population down 27%

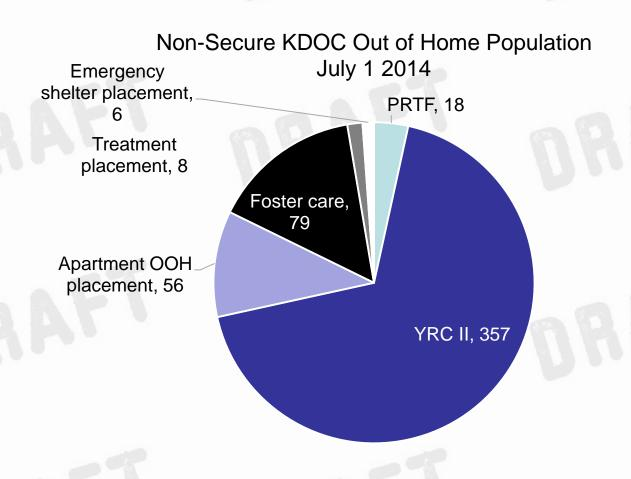




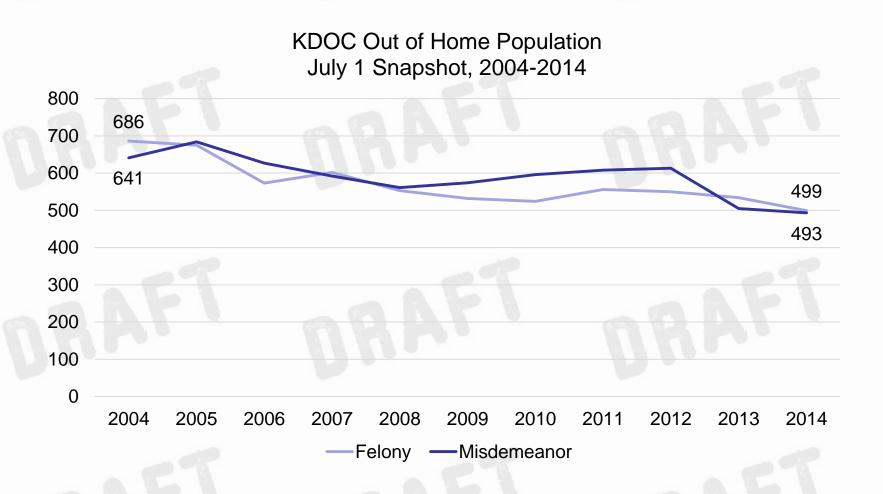
JCF population down 38%, non-secure population down 31%, post-adjudication detention up 27%



Majority of non-secure population is in a YRC-II



27% decline in felony, 23% decline in misdemeanor out of home population

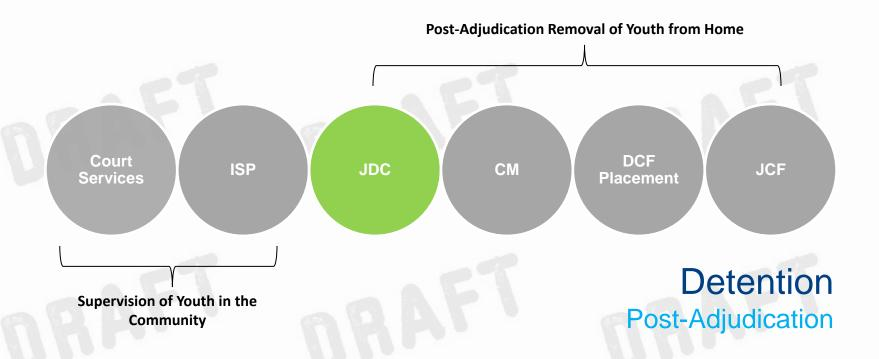


Discrepancy among counties' proportion of out of home population relative to JO dispositions or juvenile population

Top 10 Counties Within KDOC Out of Home Population	% KDOC Out of Home Population July 1 2014	% JO Dispositions FY 2014*	% Kansas 10-17 Yr Old Population 2013**
Sedgwick County	18.1%	13.3%	18.2%
Wyandotte County	11.5%	7.6%	5.8%
Shawnee County	9.9%	5.2%	6.1%
Johnson County	7.4%	20.8%	20.6%
Saline County	4.4%	5.4%	1.9%
Montgomery County	3.9%	1.9%	1.1%
Finney County	3.3%	1.7%	1.5%
Reno County	2.9%	3.6%	2.1%
Lyon County	2.3%	1.5%	1.0%
Leavenworth County	2.2%	2.4%	2.7%

^{*}Annual Report of the Courts of Kansas, FY 2014, Summary of Formal Juvenile Offender Caseload Activity

^{**}Puzzanchera, C., Sladky, A. and Kang, W. (2014). "Easy Access to Juvenile Populations: 1990-2013."



Detention used to sanction juvenile offenders and to detain temporarily upon violation or pending placement

Sanctions House

Stage of Supervision:

- At initial disposition, as condition of any other type of sentence
- Upon violation

Length of Detention:

• Up to 28 days per charge

Temporary Placement

Stage of Supervision:

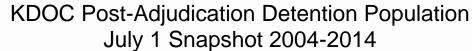
- Pending JCF admission
- Prior to or between residential placements while on Case Management
- Pending detention hearing for violation and violation disposition

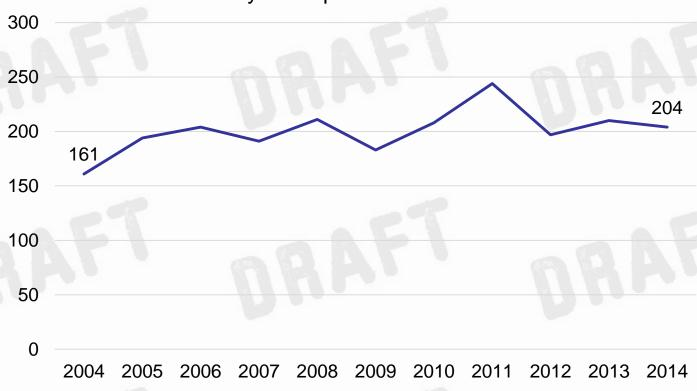
Length of Detention:

- Secretary has 5 days to take custody of child to admit after disposition but may extend if needed
- 72 hours pending detention hearing for violation
- · Time until revocation disposed

Post-Adjudication Detention
Data

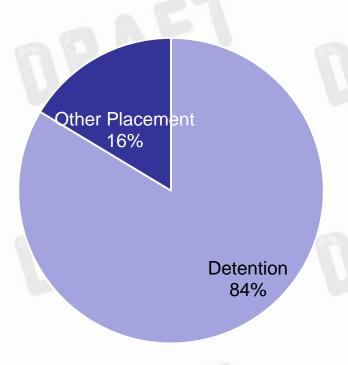
KDOC post-adjudication detention population up 27%



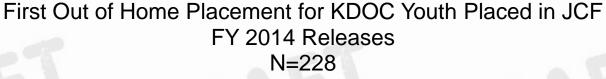


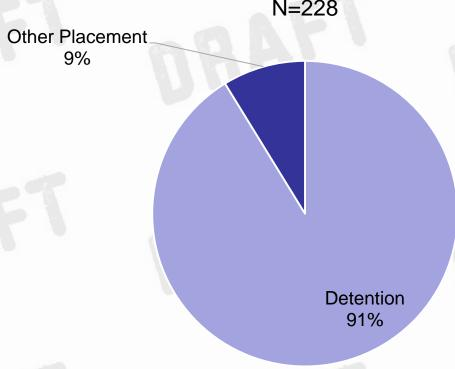
84% of youth placed on Case Management go to detention first

First Out of Home Placement for KDOC Youth Placed on Case
Management FY 2014 Releases
N=678



91% of youth placed in JCF were in detention as their first out of home placement





Youth on Case Management first have more detention placements than ISP or JCF youth

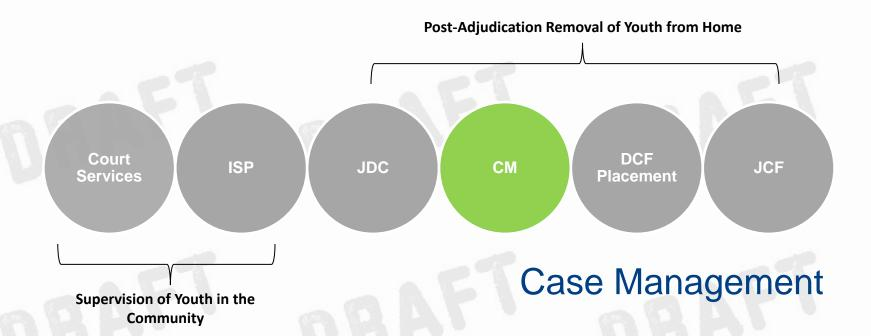
Number of Detention Placements by Initial KDOC Disposition Type FY 2014 Releases



- Number of Detention Placements for Youth on ISP First
- Number of Detention Placements for Youth on Case Management First
- Number of Detention Placements for Youth in JCF First

JDC Key Takeaways

- Decision-making:
 - There is limited statutory guidance for use of JDC as a sanction
 - Detention is used pending Case Management placement or JCF admission
 - Limitation on length can be extended if placement is not readily available
- Youth flow:
 - 27% increase in KDOC post-adjudication detention population
 - Majority of youth placed on Case Management or in JCF spend time in detention as their first out of home placement
- Other?



KDOC funds case management, oversees provider contracts, plays minimal role in youth's supervision or placement

Community Corrections Officers

Supervise youth on Case Management

Coordinate placement decisions with providers

County-Based Community Corrections Directors

Oversee CCOs that supervise youth on Case Management

Coordinate with KDOC

KDOC

Funds Case Management through block grants to counties

Administers and monitors contracts for residential placement providers

Sets standards to guide local practices

No day-to-day presence at facilities

Some statutory criteria and KDOC standards guide decisionmaking by CCOs, but discretion remains broad

Length of Supervision

- Judge does not set a term of days, months or years
- Judge commits; Age of jurisdiction only limitation on length;
- CCO decides length once committed

Placements

- CCO makes all placement decisions with input from providers
- If provider discharges youth from placement, CCO cannot override, and no notice required before discharge

Terms and Conditions

- Judge can order drug/alcohol treatment; All other terms/conditions advisory
- KDOC: Six levels of supervision based on assessment of risk and needs

Incentives and Sanctions

- No uniform incentive and sanctioning guide
- Survey: Nearly 1/3 of CCOs do not use written guidelines to inform sanctioning decisions for technical violations for youth on Case Management

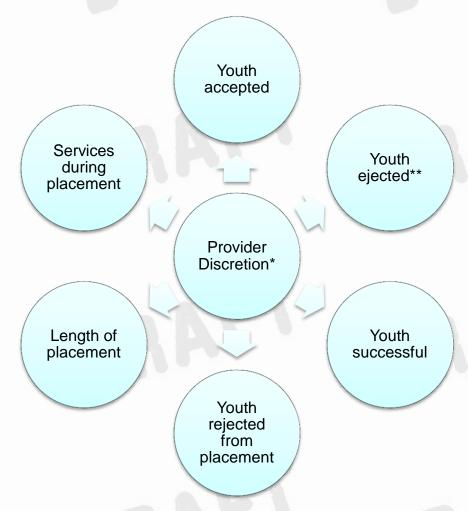
Permanency Planning

- Permanency planning required through supervision plan
- Permanency hearings and review every 180 days

Modification or Termination

- Court hearing may be requested at any time to modify sentence
- Survey: Most CCOs report ability to recommend early termination, but judge, and at times prosecutor, must approve

Private providers decide which youth to accept, reject, and eject from non-secure residential placement

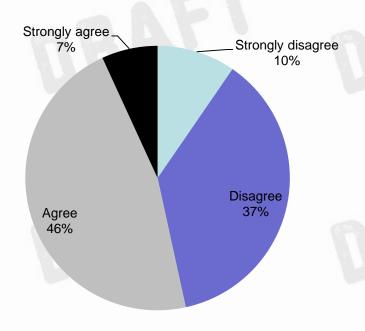


^{*} May be limited by contract terms or KDOC standards
** No notice required before youth discharged

Case Management Surveys: Service Delivery YRCII Study

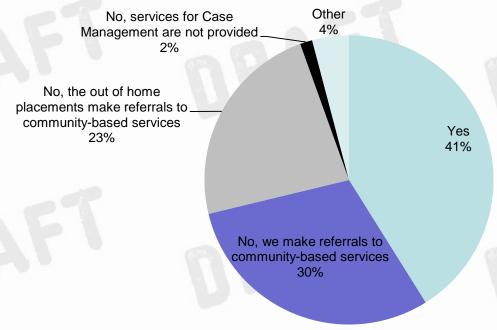
Nearly half (47%) of CCOs report there are not enough services available for Case Management youth

There are enough services to meet the needs of youth on my Case Management caseload (N=73)



More than half of CCOs (55%) report that services are not available specifically for youth on Case Management

Does your office provide services specifically for Case Management (other than supervision)? N=73

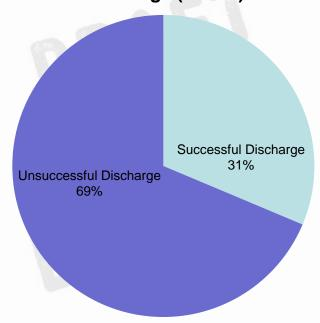


Study: most YRCIIs do not provide funding for services

	% of Total Budget	Amount per Youth per Day	Average FY2014 KDOC Payments
Average YRCII Budget Allocation for "Social Services and Counseling" (N=14)	1.36%	\$3.87	\$883,230
Average Budget Allocation for "Social Services and Counseling" for YRCIIs that Provide Funding (N=6)	2.95%	\$7.19	\$1,259,496

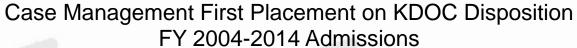
Study: a majority of youth discharged from YRCIIs over a 12month period remained out of home six months later

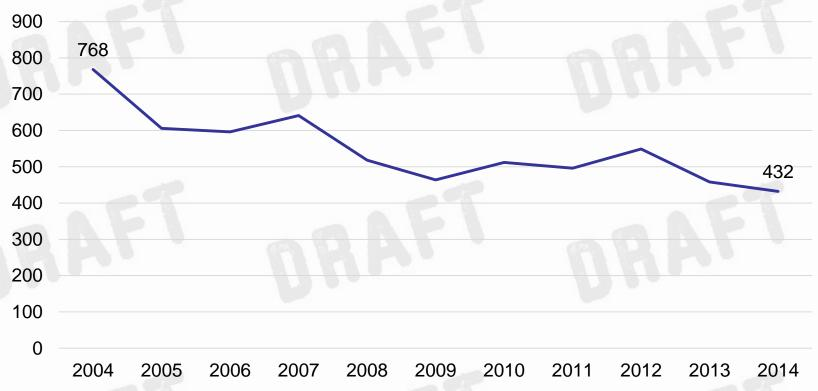
Prior Discharge Type for Youth Still in Out of Home Placement Six Months After YRCII Discharge (N=500)



Case Management Placements
Data

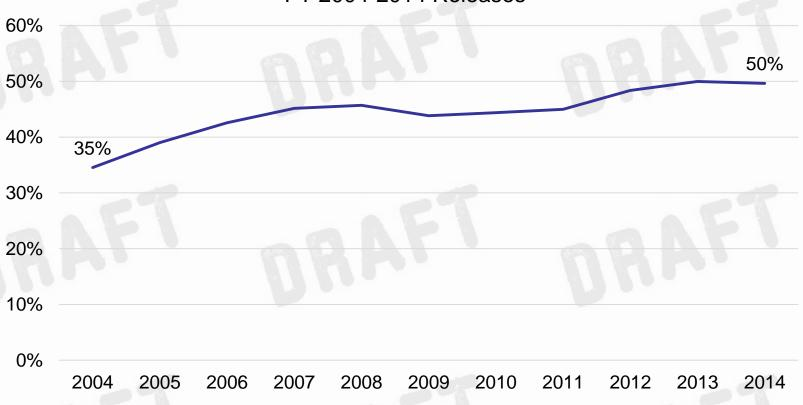
44% decrease in Case Management as first placement on KDOC disposition





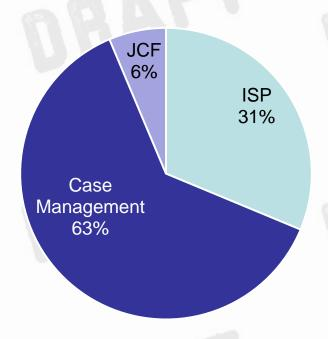
But increase in proportion of KDOC youth placed on Case Management



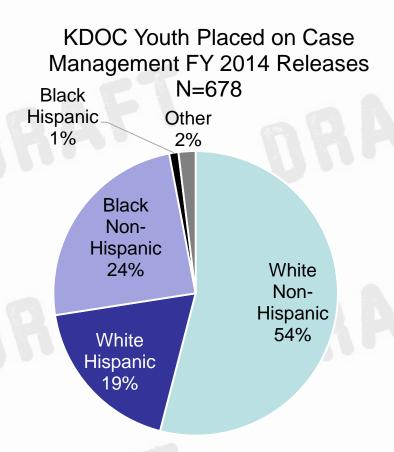


63% of youth placed on Case Management were placed on their first KDOC disposition

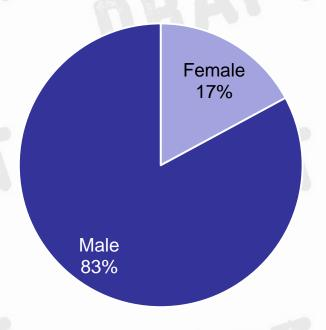
First KDOC Disposition for Youth Placed on Case Management FY 2014 Releases N=678



Youth placed on Case Management are 83% male, 54% white non-Hispanic

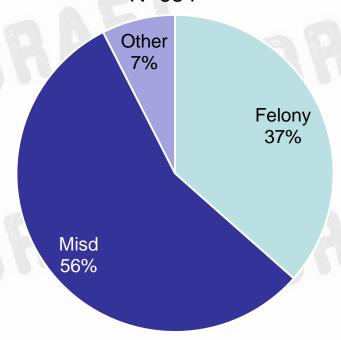


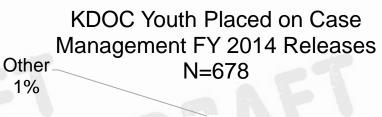
KDOC Youth Placed on Case Management FY 2014 Releases N=678

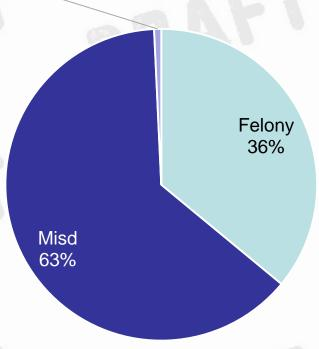


Increasing proportion of misdemeanants placed on Case Management

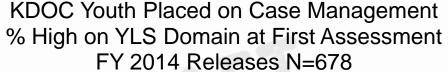
KDOC Youth Placed on Case Management FY 2004 Releases N=634

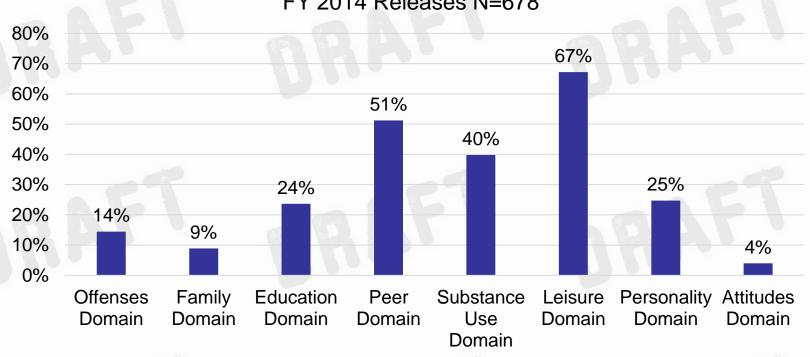




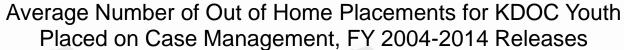


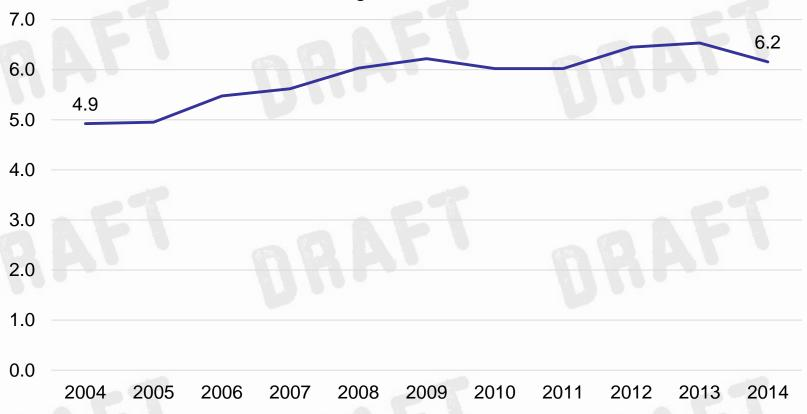
For Case Management, lowest proportion of youth are high on family, attitudes domains





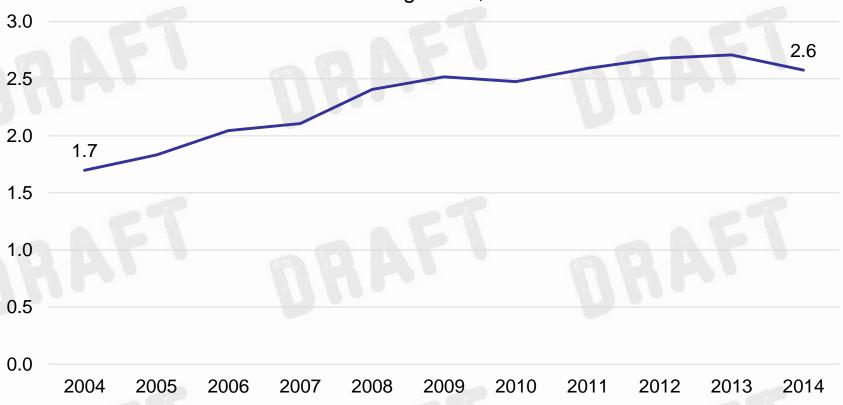
25% increase in number of out of home placements for Case Management youth, now 6.2 on average



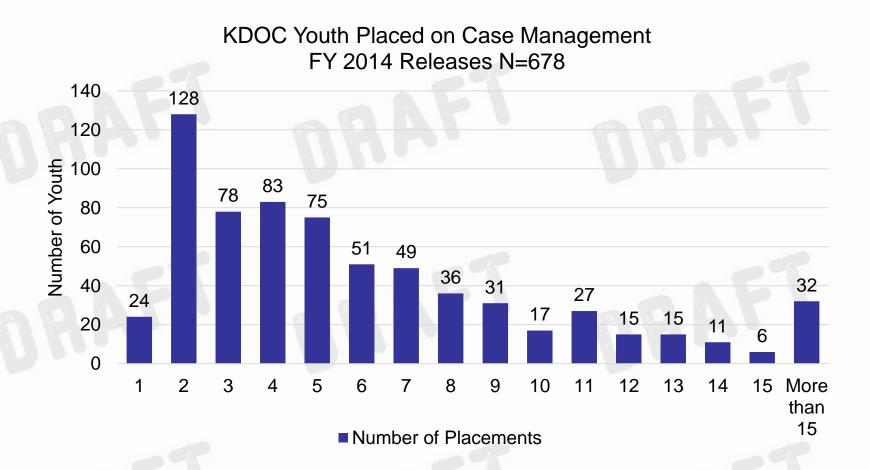


52% increase in average number of long-term non-secure placements

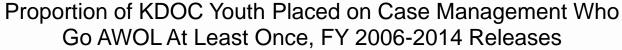
Average Number of Long-Term Non-Secure Placements for KDOC Youth Placed on Case Management, FY 2004-2014 Releases

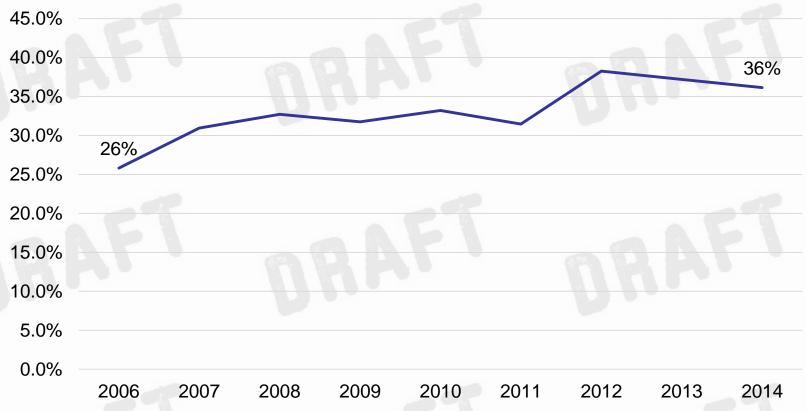


More than 1/3 of Case Management youth have 7 or more out of home placements

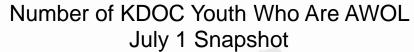


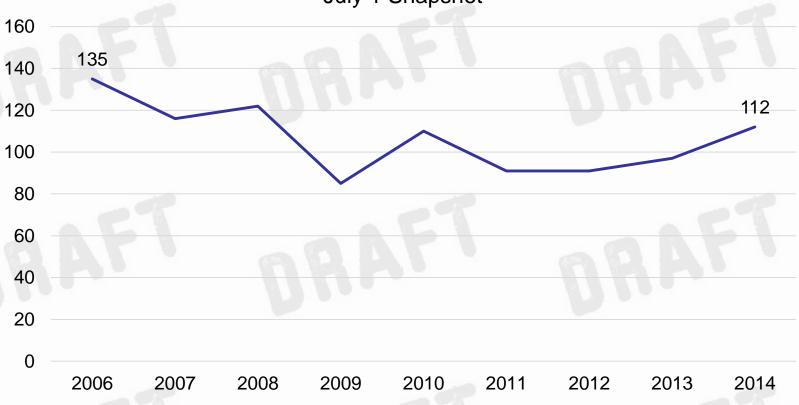
36% of Case Management youth go AWOL – up from 26% in 2006





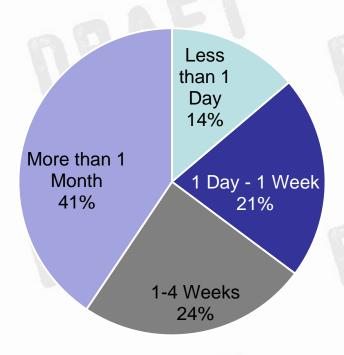
More than 100 KDOC youth are AWOL on a given day





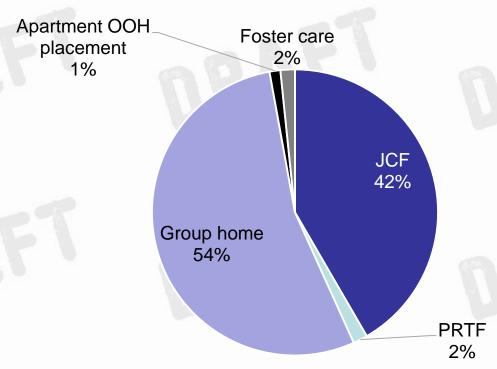
41% of AWOL events are more than 1 month

Breakdown of AWOL Event Time Among All KDOC AWOL Youth FY 2014 AWOL Events N=508



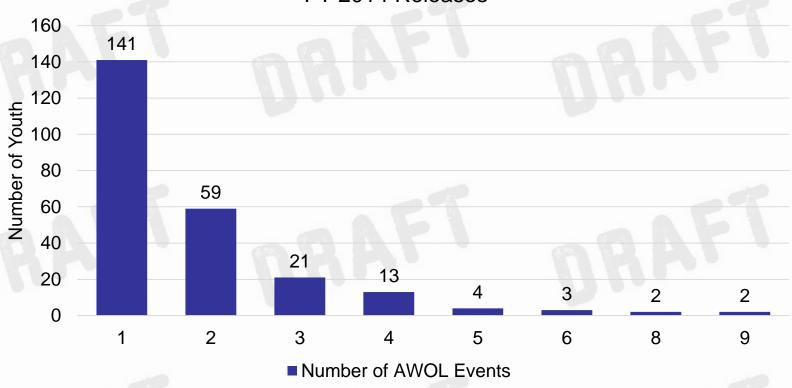
42% of Case Management AWOL youth end up in JCF

KDOC Youth Placed in Case Management Who Went AWOL FY 2014 Releases N=245



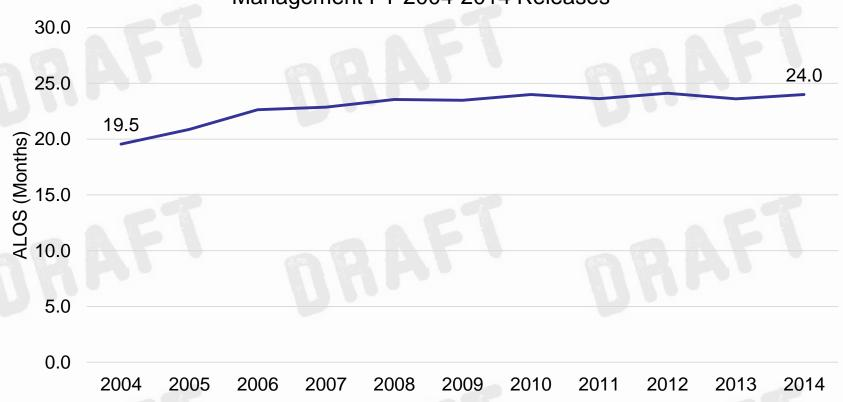
More than 15% of youth on Case Management had more than 1 AWOL event

KDOC Youth Placed on Case Management Who Went AWOL FY 2014 Releases



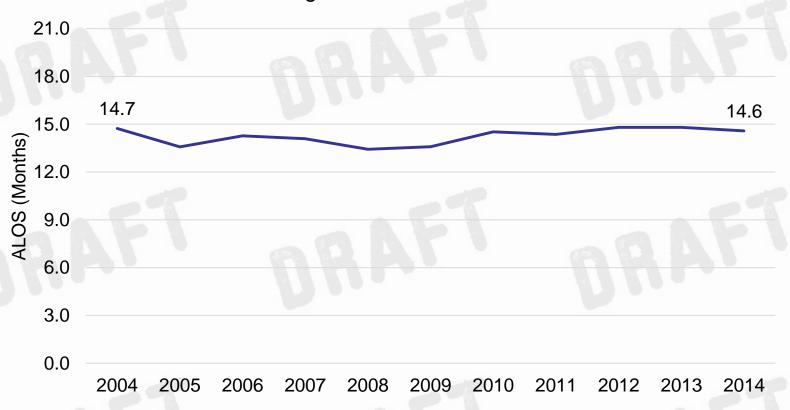
24 month average length of total supervision for Case Management youth, up 23% since 2004



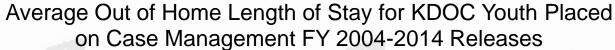


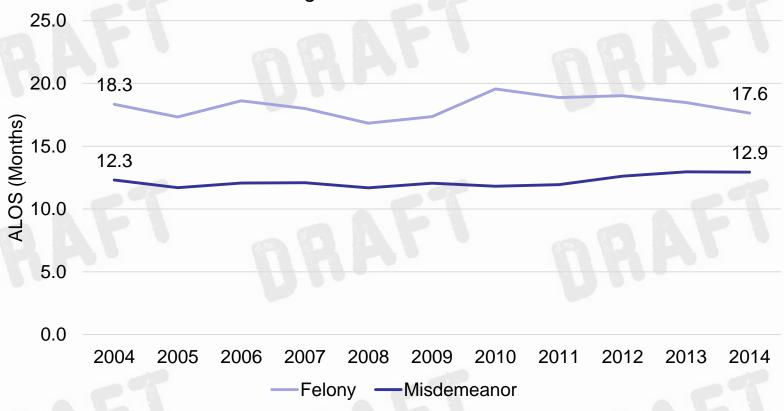
14.6 month average length of stay out of home for youth placed on Case Management, stable since 2004

Average Out of Home Length of Stay for KDOC Youth Placed on Case Management FY 2004-2014 Releases



5% increase in misdemeanor, 4% decline in felony length of stay for Case Management youth





Case Management Key Takeaways

Decision-making:

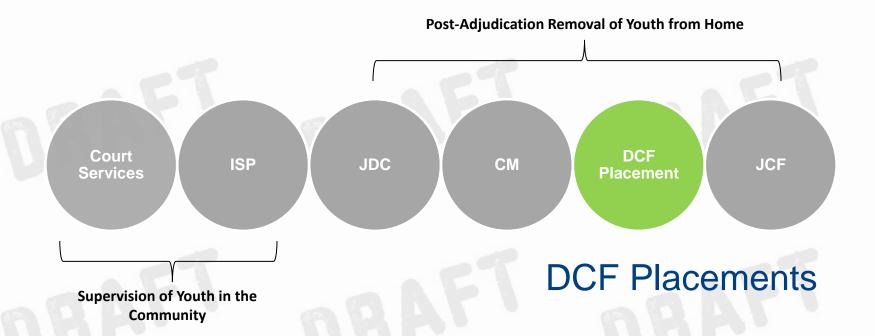
- KDOC funds case management and oversees provider contracts, but local community corrections officers and private providers determine youth placement outcomes
- Community Corrections Officers determine length of supervision for each youth
- Private providers have broad discretion to accept, reject and eject youth from placement
 - No notice required before youth discharged from placement
- Majority of non-secure population is in YRCIIs, but study showed most YRCIIs do not provide funding for services
- Judge has broad discretion in resentencing upon revocation

Case Management Key Takeaways

Youth flow:

- Discrepancy among counties' proportion of out of home population relative to their proportion of JO dispositions or juvenile population
- 63% of youth on Case Management were placed on as their first KDOC disposition
- Increasing proportion of misdemeanants placed on Case Management
- Low proportion of youth score high on family and attitudes needs
- Case Management youth average 14.6 months out of home; up 5% for misdemeanants, down 4% for felons
- Overall supervision length for Case Management youth averages 24 months, up 23% since 2004
- Case Management youth now average 6.2 out of home placements
- 36% of Case Management youth go AWOL
 - More than 15% had multiple AWOL events; 41% of AWOL events are 1 month or longer

Other?



Certain statutory criteria and DCF rules guide decision-making by DCF for CINC-NAN custody, but discretion remains

Length of Supervision

- Subject to age of jurisdiction
- DCF: subject to review by youth's custodial case manager

Placements

- DCF providers make placement decisions; court may override
- DCF: All placements private; two providers oversee all placements for DCF

Terms and Conditions

- Court may order counseling, or drug/alcohol evaluation
- DCF: Case Plan, developed with family, outlines specific goals and is submitted to the court every 180 days
- DCF: Other than PRTF, all services provided outside of placements

Incentives and Sanctions

 DCF: YRCIIs and PRTFs use behavior management plans for rules, rewards, and consequences

Permanency Planning

- Permanency plan must be submitted to court within 30 days, and permanency hearing required statutorily every 12 months
- DCF: Transition plan should be included in youth's file

Modification or Termination

- Court may rehear the matter upon it's discretion and terminate custody based on the case plan or permanency plan
- If juvenile offense reported, youth may be transferred to KDOC Case Management, DCF custody may be terminated

DCF Placements Annual Report Data

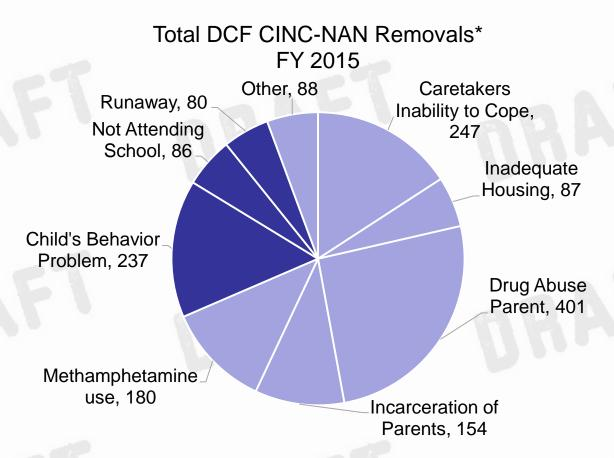
More than 400 youth removed from home for truancy, running away or child behavior problem

DCF Youth Placed Out of Home for Truancy, Running Away or Child Behavior Problem, FY 2011-2015 Removals*



^{*}Kansas Department for Children and Families, Children Placed in Out of Home Placement by Primary Reason for Removal, SFY2011-SFY2015

Truancy, running away and child behavior problem categories represent 26% of all DCF CINC-NAN removals



^{*}Kansas Department for Children and Families, Children Placed in Out of Home Placement by Primary Reason for Removal SFY2015

Discrepancy among counties' proportion of truancy placements

Top 10 Counties: Youth Placed Out of Home for Truancy	% DCF Truancy Removals FY 2015*	% DCF Out of Home Population June 30 2015**	% CINC and CINC-NAN Dispositions FY 2014***	% Kansas 10-17 Yr Old Population 2013****
Ford County	12.8%	1.8%	2.6%	1.3%
Shawnee County	10.5%	10.0%	10.1%	6.1%
Saline County	9.3%	2.8%	3.7%	1.9%
Butler County	7.0%	2.7%	2.3%	2.7%
Douglas County	7.0%	2.1%	1.6%	3.0%
Finney County	5.8%	1.4%	2.8%	1.5%
Johnson County	5.8%	9.4%	12.0%	20.6%
Cherokee County	3.5%	1.3%	2.0%	0.8%
Geary County	3.5%	1.0%	1.9%	1.2%
Sedgwick County	3.5%	14.1%	8.0%	18.2%

^{*}Kansas Department for Children and Families, Children Placed in Out of Home Placement by Primary Reason for Removal SFY2015
**Kansas Department for Children and Families, Children in Out of Home by County-SFY15

^{***}Annual Report of the Courts of Kansas, FY 2014, Summary of Formal Juvenile Care of Children Caseload Activity

^{****}Puzzanchera, C., Sladky, A. and Kang, W. (2014). "Easy Access to Juvenile Populations: 1990-2013."

Discrepancy among counties' proportion of child behavior placements

	Top 10 Counties: Youth Placed Out of Home for Child Behavior Problem	% DCF Child Behavior Removals FY 2015*	% DCF Out of Home Population June 30 2015**	% CINC and CINC-NAN Dispositions FY 2014***	% Kansas 10-17 Yr Old Population 2013****
	Sedgwick County	8.9%	14.1%	8.0%	18.2%
	Johnson County	8.0%	9.4%	12.0%	20.6%
	Wyandotte County	7.2%	7.8%	3.6%	5.8%
	Butler County	6.3%	2.7%	2.3%	2.7%
	Shawnee County	6.3%	10.0%	10.1%	6.1%
	Ford County	5.1%	1.8%	2.6%	1.3%
	Dickinson County	3.8%	0.7%	1.1%	0.7%
	Reno County	3.8%	4.2%	4.6%	2.1%
	Leavenworth County	3.4%	1.5%	3.5%	2.7%
	Saline County	3.0%	2.8%	3.7%	1.9%

^{*}Kansas Department for Children and Families, Children Placed in Out of Home Placement by Primary Reason for Removal SFY2015
**Kansas Department for Children and Families, Children in Out of Home by County-SFY15

^{***}Annual Report of the Courts of Kansas, FY 2014, Summary of Formal Juvenile Care of Children Caseload Activity

^{****}Puzzanchera, C., Sladky, A. and Kang, W. (2014). "Easy Access to Juvenile Populations: 1990-2013."


DCF Placement Key Takeaways

Decision-making:

- Certain criteria guide decision-making for DCF placements
- Judicial discretion guides whether a youth should be placed in DCF custody and when custody should be terminated, with minimal statutory criteria

Youth flow:

- More than 400 youth removed from home for truancy, running away, or child behavior problem
- Discrepancy among counties' proportion of truancy and child behavior problem placements
- Youth placed out of home in DCF custody access services in the community (other than PRTF placements)
- Other?



KDOC funds and operates JCFs, and oversees the youth committed to their facilities

Juvenile Correctional Facilities

Conditional Release (Aftercare)

- Term is set by court, in accordance with JCF Matrix
- Locations in Larned and Topeka
- Supervision by KDOC staff
- Training 160 hours plus 40 hours per year of OJT
- Capacity: Larned (152 beds), Topeka (270 beds)
- Location guided by home district
- Supervisor guided by home district
- Mandatory with a JCF sentence
- Term set by court in accordance with JCF Matrix
- 6 Levels of supervision per KDOC standards
- Violation may lead to return to placement

Statutory criteria and KDOC Standards guide supervision decisions for youth committed to a JCF

Length of Supervision

 Time in JCF as well as time on conditional release ordered by judge in keeping with JCF Matrix guidelines

Placements

Secretary may transfer youth among JCF facilities once JO is committed to the JCF

Terms and Conditions

- Judge can order drug/alcohol treatment. All other terms/conditions advisory
- KDOC: Assessments used to determine service provision

Incentives and Sanctions

- Good time guided by statute and KDOC Regulations
- KDOC: Regulations guide incentives/sanctions

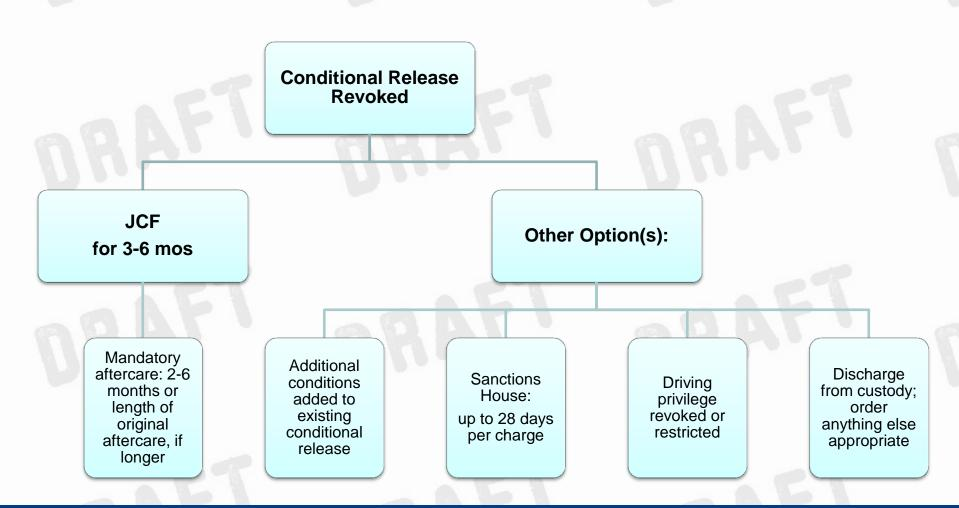
Permanency Planning

- Plan to court within 30 days of sentencing, with measurable goals and timeline
- 180 day progress reports to court, hearing every year

Modification of Sentence or Termination

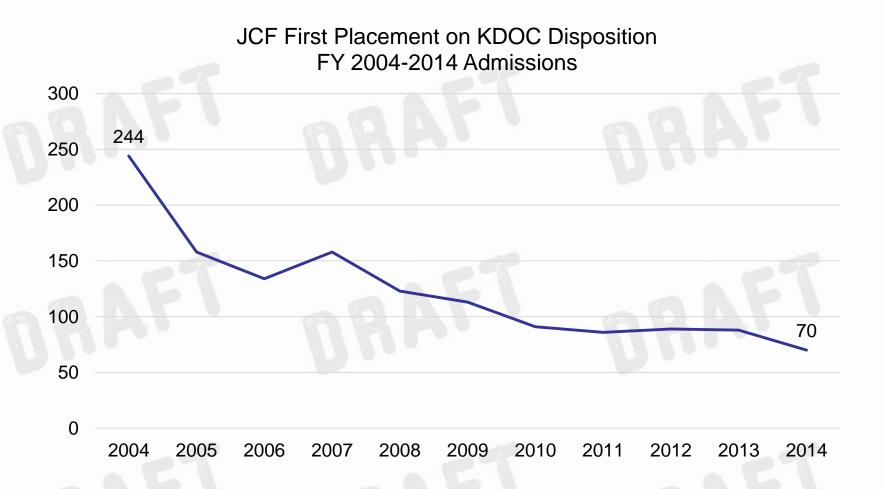
 Hearing may be requested within 60 days after sentence imposed OR at any time if medical condition or exceptional progress merit reduction

Disposition of conditional release violators guided by some criteria, but judicial choice among options largely discretionary

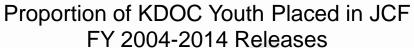


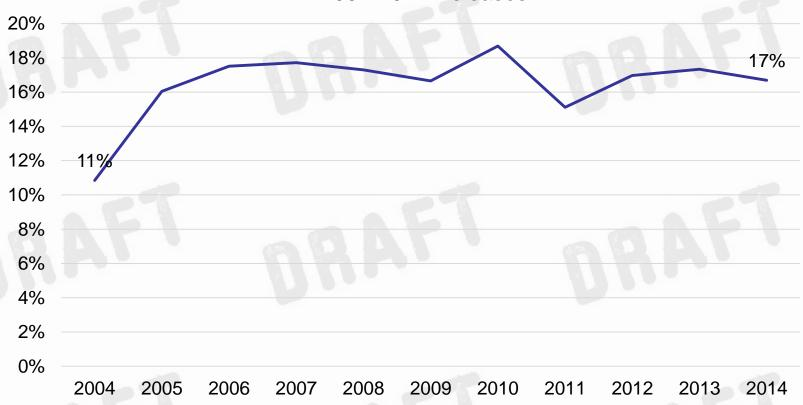
JCF Placements
Data

71% decrease in youth with first placement to JCF



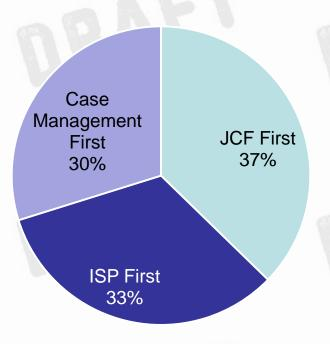
But increase in proportion of KDOC youth placed in JCF



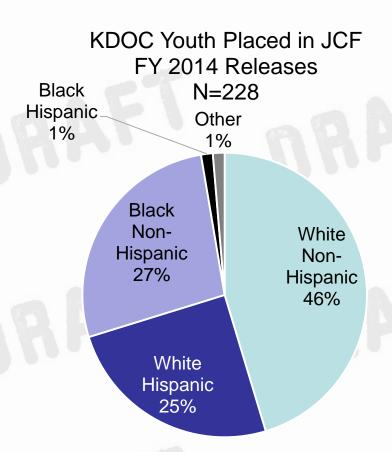


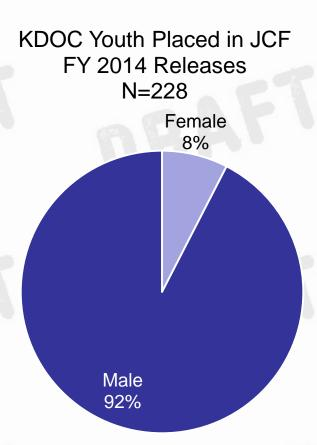
Only 37% of JCF youth went as first placement on that disposition

First KDOC Disposition for Youth Placed in JCF FY 2014 Releases N=228

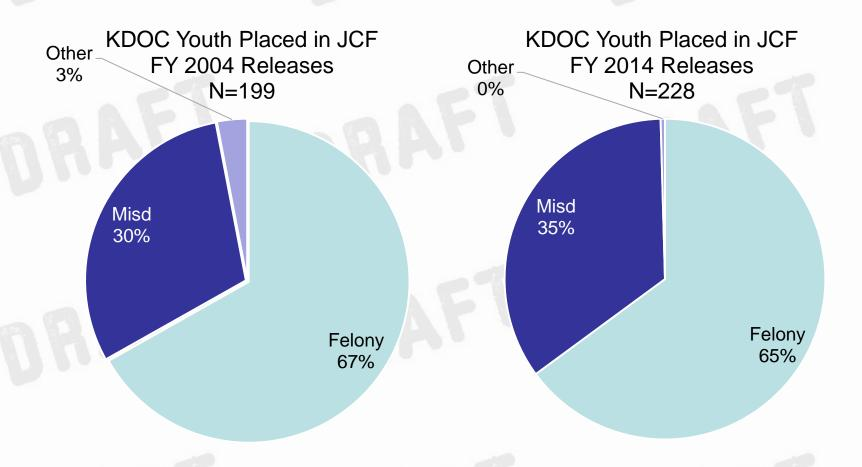


Youth placed in JCF are 92% male, 46% white non-Hispanic

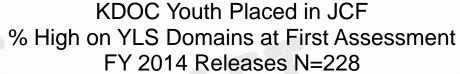


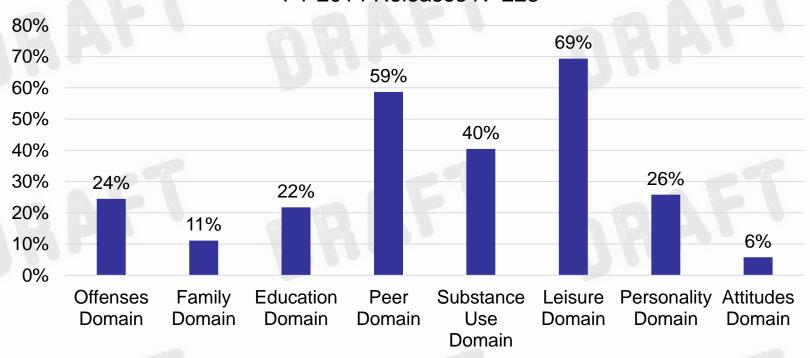


Increasing proportion of misdemeanants placed in JCF



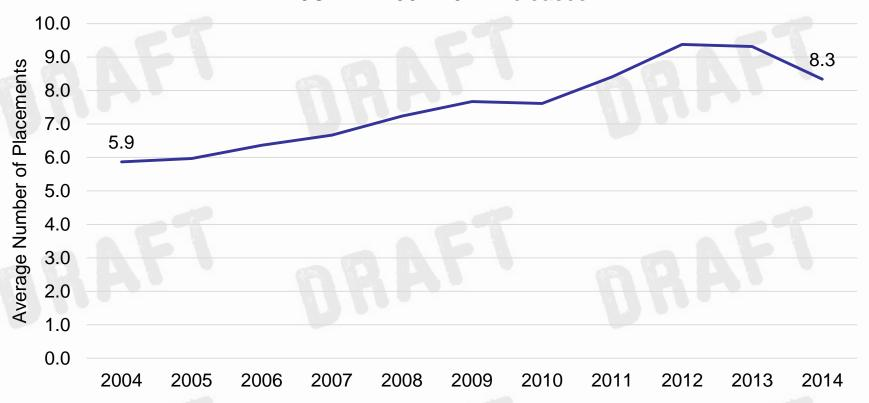
For JCF, lowest proportion of youth are high on family, attitudes domains





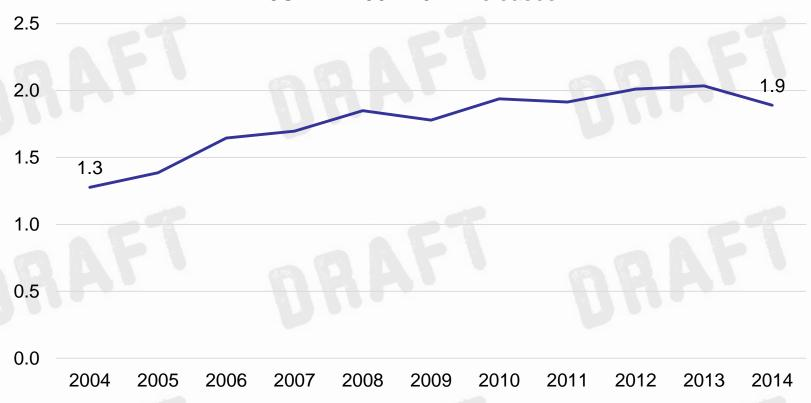
41% increase in out of home placements for JCF youth, now 8.3 on average

Average Number of Out of Home Placements for KDOC Youth Placed in JCF FY 2004-2014 Releases



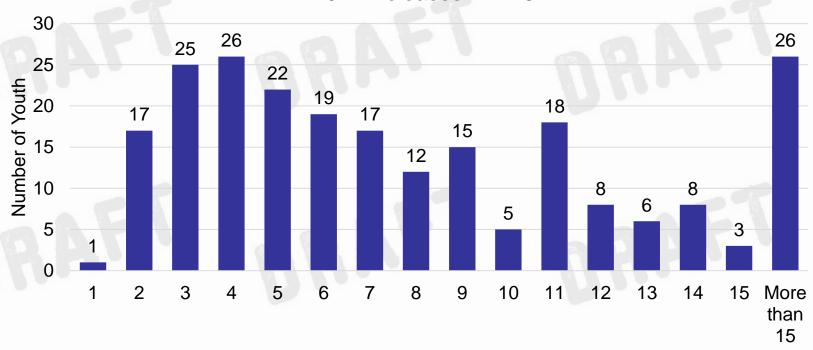
Youth placed in JCF average 2 JCF placements

Average Number of JCF Placements for KDOC Youth Placed in JCF FY 2004-2014 Releases



Nearly 1/3 of youth placed in JCF have 10 or more total out of home placements

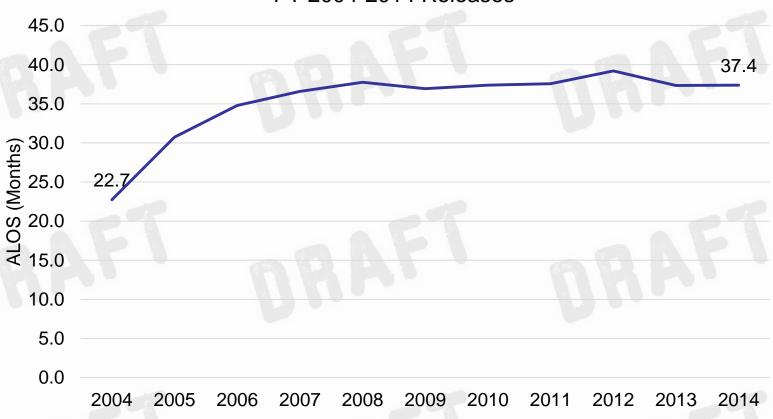
KDOC Youth Placed in JCF FY 2014 Releases N=228



■ Number of Out of Home Placements

Youth placed in JCF stay an average of 37 months total supervision, up 64% since 2004

Average ISP + Custody Time for KDOC Youth Placed in JCF FY 2004-2014 Releases

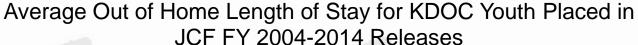


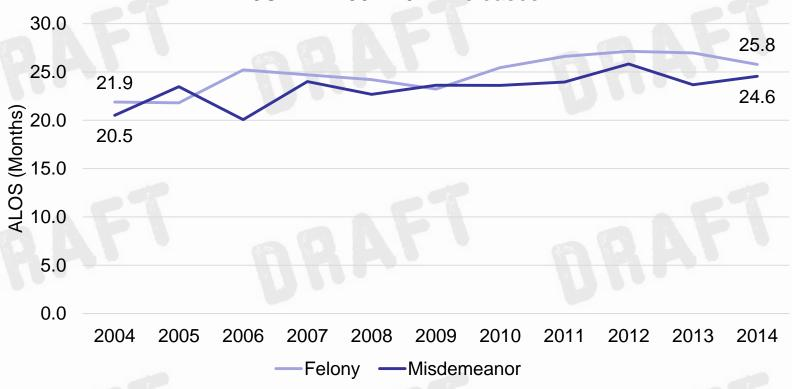
Youth placed in JCF stay 25 months out of home on average, up 16% since 2004

Average Out of Home Length of Stay for KDOC Youth Placed in JCF FY 2004-2014 Releases



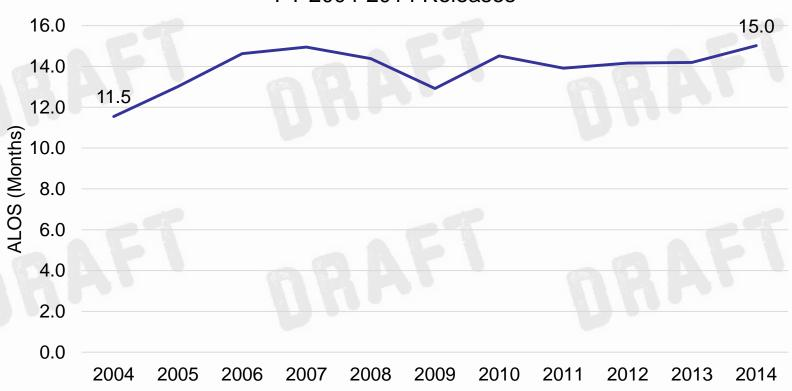
20% increase in misdemeanor, 18% increase in felony length of stay for JCF youth





30% increase in average time spent in JCF





JCF Key Takeaways

Decision-making:

- Extensive statutory criteria and KDOC Standards guide supervision decisions for youth committed to JCF
- KDOC has direct supervision of youth in JCF facilities
- Statutory criteria guides judicial decision-making about conditional release violators, but still allows for discretion

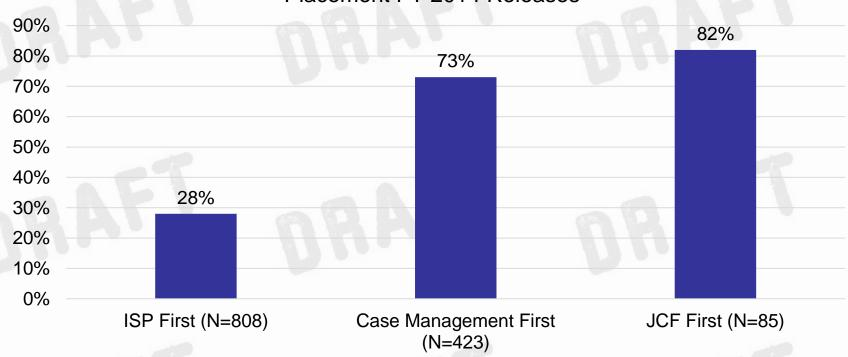
Youth flow:

- 37% of JCF youth went as first placement on that disposition
- Increasing proportion of misdemeanants placed in JCF
- Low proportion of JCF youth score high on family, attitudes needs
- Youth placed in JCF average 8.3 out of home placements; 1/3 of youth have 10 or more out of home placements
- Youth placed in JCF stay 25 months out of home on average; 20% increase for misdemeanants, 18% increase for felons
- 30% increase in average time spent in JCF, now 15 months

Other?

Majority of youth on ISP first don't go out of home after ISP, but majority of youth on Case Management and JCF first have subsequent out of home placement





Overall Key Takeaways

Services:

- Youth under court or KDOC supervision most often access publicly available services that any youth may access without court intervention
- CSOs and CCOs report limited services available to meet youths' needs, and issues with quality and timeliness of services that are available

Decision-making:

- Broad discretion and little statutory criteria guide decisions around who ends up on community supervision and in non-secure out of home placements
- Revocation decisions are at the discretion of local officers and judges, and all disposition options are available at resentencing
- Length of supervision is at judges' discretion, and early terminations requires multiple conditions be met and multiple parties consent
- Placement decisions are made by individual workers in consultation with private providers
- Unlike non-secure placement, JCF has strict statutory criteria determining which youth can be placed and how long they stay
- KDOC has direct supervision over JCF population, but not ISP or Case
 Management youth

Overall Key Takeaways

Youth flow: Standing Population

- Despite large reductions in number of KDOC youth placed out of home, the standing population has not declined at the same rate
 - Fewer new admissions to Case Management and JCF, but increasing proportion of KDOC youth spend time on Case Management and JCF during their supervision term
- Counties vary in their proportion of the KDOC and DCF out of home population, relative to proportion of dispositions or juvenile population

Youth flow: Youth Characteristics

- Low-level youth account for majority of community supervision and non-secure placement population
 - Increasing number of CINC and CINC-NAN youth on Court Services
 - Increasing proportion of misdemeanants on ISP, Case Management and JCF
 - More than 400 youth placed out of home for truancy, running away or other behavior problems
- ISP, Case Management and JCF youth all have low proportion of youth who score high on family, attitudes needs

Overall Key Takeaways

- Youth flow: Placement Outcomes
 - Case Management and JCF youth have more placements and stay out of home longer than they did a decade ago
 - Case Management youth average 14.6 months out of home; JCF youth average 25 months out of home
 - For Case Management and JCF, increases in length of stay for misdemeanants outpacing felons'
 - Case Management youth average 6.2 out of home placements, JCF youth average 8.3 out of home placements
 - 36% of Case Management youth go AWOL
 - KDOC post-adjudication detention population has increased 27% while other populations have declined
 - Despite similarities in youth characteristics, failure is more prevalent among youth placed out of home first than it is for youth placed on ISP first
- Other?

Future Meetings

- September 9
- SUBGROUPS
- October 21
- November 17

Next Steps

- Stakeholder outreach
 - Roundtables (those remaining)
 - Individual Meetings
- Research Presentation
- Subgroup Planning