





Juvenile Justice Oversight Committee

Quarterly Data Presentation 3rd Quarter 2024

January 1 – March 31 2017-2024



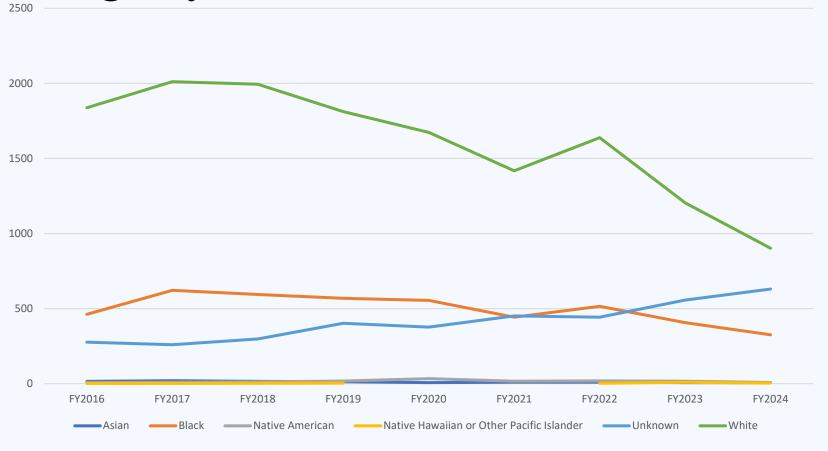




SB367 Performance Measures Phase 1



Total number of juvenile offender filings by race





Total number of juvenile offender filings by gender





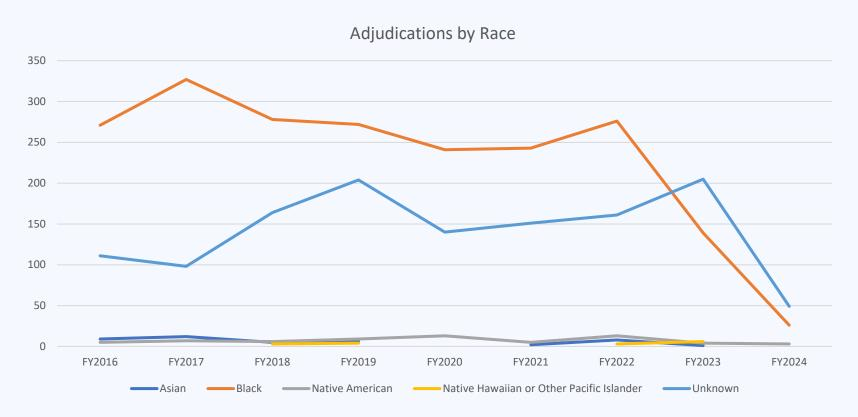
Total number of juvenile offender filings by offense type

Degree	FY2016	FY2017	FY2018	FY2019	FY2020	FY2021	FY2022	FY2023	FY2024
Felony Level 1	24	33	33	53	30	43	49	35	29
Felony Drug 1						2		1	
Felony Level 2	2	2		1				3	1
Felony Drug 2	2			4	2	2		4	
Felony Level 3	59	61	79	70	36	52	60	59	27
Felony Drug 3	5	8	13	23	8	9	6	8	9
Felony Level 4	4	17	18	18	22	49	32	12	20
Felony Drug 4	11	7	16	23	18	6	8	9	12
Felony Level 5	60	74	82	82	47	114	34	66	68
Felony Drug 5	29	31	39	48	33	35	17	13	19
Felony Level 6	5	18	31	24	18	12	25	17	14
Felony Level 7	100	97	124	152	113	129	124	142	133
Felony Level 8	25	35	59	42	40	21	50	43	24
Felony Level 9	200	209	309	271	242	315	334	225	237
Felony Level 10	14	13	15	10	12	20	15	11	19
Felony Non-Grid	1				1	. 1	1	1	
Felony Nonperson								1	4
Felony Off Grid	2	4	4	2	2	. 3	5	2	17
Felony Person							1	1	2
Felony Unclassified	26	9	17	9	4	3	10	1	2
Infraction	41	45	37	42	47	77	67	90	74
Misdemeanor			1						
Misdemeanor Class A	1047	948	721	600	487	412	512	393	309
Misdemeanor Class B	557	922	1022	1070	1238	824	1037	815	666
Misdemeanor Class C	358	355	269	242	231	184	214	222	172
Misdemeanor Nonperson						3		2	2
Misdemeanor Unclassified	23	24	23	17	13	18	23	21	16
Unclassified	2	6	1	7	2			2	





Total number of juvenile offender adjudications by race

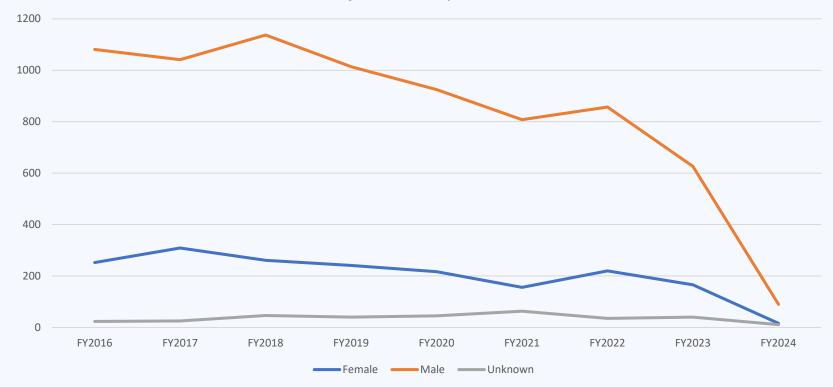






Total number of juvenile offender adjudications by gender









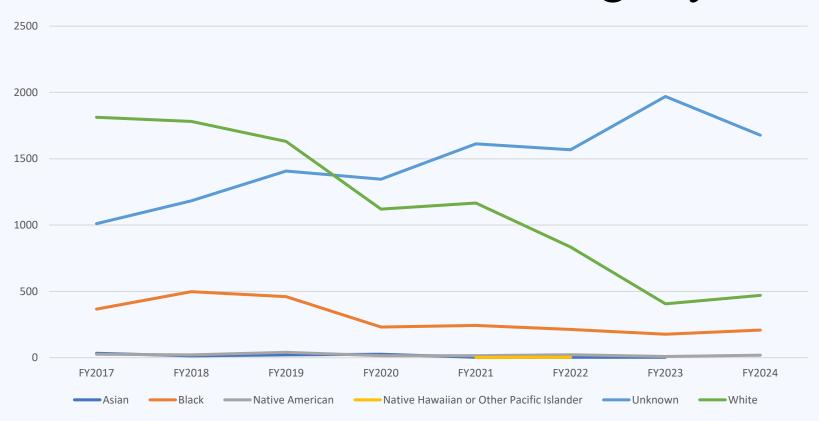


Total number of juvenile offender adjudications by offense

	FY2016	FY2017	FY2018	FY2019	FY2020	FY2021	FY2022	FY2023	FY2024
Felony Drug 1								1	
Felony Drug 2				2	1	. 1		1	
Felony Drug 3	2	5	7	10	4	. 6	2	6	
Felony Drug 4	9	3	11	7	7	3	5	6	1
Felony Drug 5	22	12	18	26	14	14	- 6	9	2
Felony Level 1	15	20	20	25	9	26	19	11	
Felony Level 2	2			1					
Felony Level 3	49	43	51	38	25	25	29	28	
Felony Level 4	1	13	11	7	7	34	. 9	3	
Felony Level 5	39	49	47	52	27	92	. 22	20	1
Felony Level 6	1	11	20	12	9	9	14	. 8	
Felony Level 7	75	49	74	90	59	56	58	68	9
Felony Level 8	17	19	34	27	16	12	20	25	2
Felony Level 9	101	117	153	147	132	141	. 161	84	18
Felony Level 10	8	12	10	8	6	5	5	6	1
Felony Non-Grid	1				1		1		
Felony Nonperson								1	2
Felony Off Grid	1		2		1	. 1	. 1		
Felony Person							1	1	
Felony Unclassified	11	4	10	5	2		3	1	
Infraction	26	19	23	15	25	21	. 19	43	7
Misdemeanor Class A	518	414	376	274	212	184	247	143	14
Misdemeanor Class B	271	416	438	428	524	326	396	268	41
Misdemeanor Class C	178	158	126	120	101	65	90	96	18
Misdemeanor Nonperson						1			1
Misdemeanor Unclassified	9	8	13	1	5	5	4	3	



Total number of CINC filings by race





Total number of CINC filings by gender









Total number of CINC filings by cause

	FY2017	FY2018	FY2019	FY2020	FY2021	FY2022	FY2023	FY2024
38-2202(d)(1) Without adequate parental care, control	638	782	780	590	572	484	433	410
38-2202(d)(2) Without care or control necessary for child's	682	813	769	620	594	498	476	422
38-2202(d)(3) Has been physically, mentally or emotionally abused	376	411	371	374	356	275	250	292
38-2202(d)(4) Place for care or adoption in violation of law	4	13						
38-2202(d)(5) Abandoned or does not have a known living parent	24	32	27	20	28	12	28	10
38-2202(d)(6) Not attending school as required	528	527	698	328	514	450	574	492
38-2202(d)(7) Minor committed act prohibited by state law	1	2			1			
38-2202(d)(8) Less than 10 yrs of age, committed adult Felony	4	2	2	2	2		2	1
38-2202(d)(9) Voluntarily absent from home without consent	34	27	52	29	38	31	40	42
38-2202(d)(10) Absent at least a 2nd time from Court Order	2	2	1	1	2	3	2	1
38-2202(d)(11) Residing with person who has been abused	110	68	132	109	125	108	77	124
38-2202(d)(13) Permanent custodian no longer able or willing		1	1	4			4	
38-2202(d)(14) Subjected to act of Human Trafficking or comm		2	7	1	5			
DCF CINC	139	121	71	75	68	63	49	97
Private CINC						1	1	1
Truancy	118	68	95	74	210	116	128	100



Total number of youth ordered to probation by race, gender, offense type





Total number of youth ordered to court services by risk level





Average length of probation by race, gender, offense type



Kansas Judicial Branch



Average length of supervision for youth receiving EDC by race, gender, offense type





Total number of youth receiving EDC by race, gender, offense type









SB367 Performance Measures Phase 2



Number of cases transferred to the adult system by race

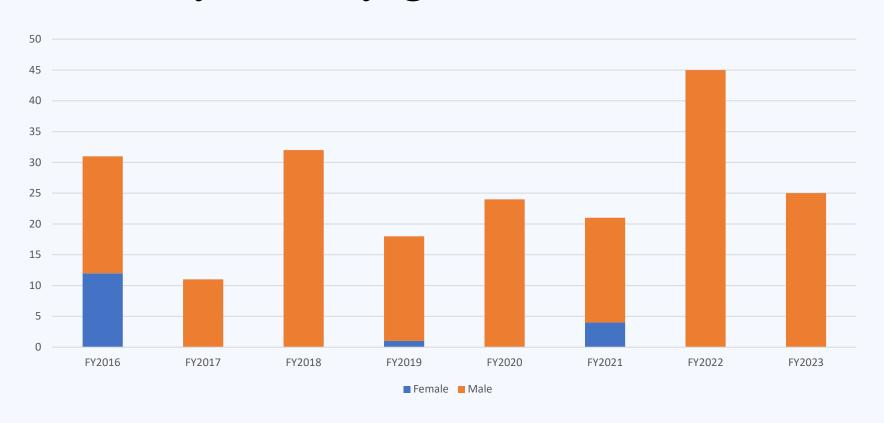








Number of cases transferred to the adult system by gender









Number of cases transferred to the adult system by offense

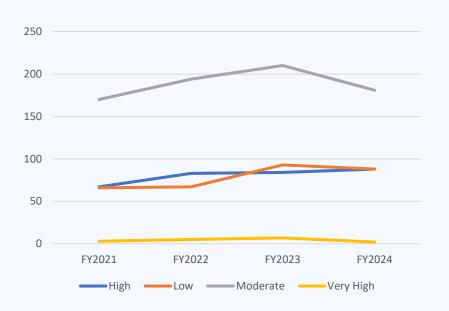
	FY2016	FY2017	FY2018	FY2019	FY2020	FY2021	FY2022	FY2023
Felony Drug 4						1		
Felony Level 1	2		3	1		2	3	
Felony Level 10	1							
Felony Level 2								1
Felony Level 3	4		6	3	2	2	7	1
Felony Level 4		1	2		2	4	5	
Felony Level 5	2	3	4	6	1	2	2	2
Felony Level 6	2		2				1	
Felony Level 7	6	2	1	2	2	4	5	2
Felony Level 8	1	2			3		6	4
Felony Level 9	7	1	2	3	3	2	3	3
Felony Off Grid	1		2	1		1	3	
Felony Unclassified			1					
Infraction								5
Misdemeanor Class A	4	1	3		3	1	3	1
Misdemeanor Class A Nonperson								2
Misdemeanor Class B	1	1	6	2	8	2	7	1
Misdemeanor Class B Nonperson								2
Misdemeanor Class C Nonperson								1







Total number of YLS/CMI completed

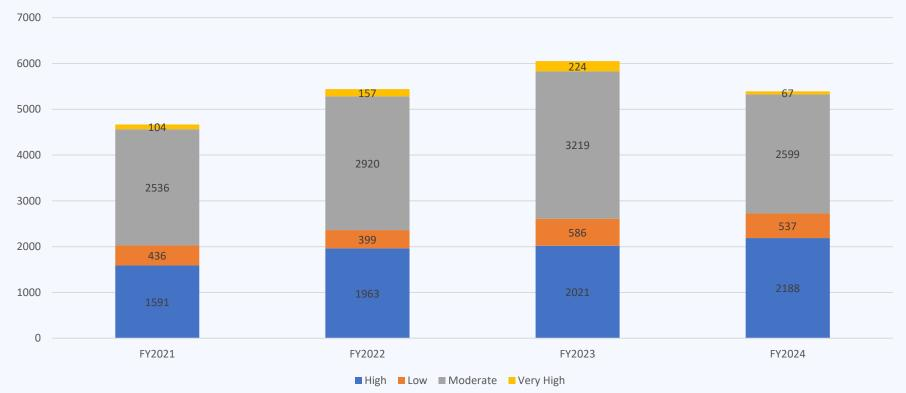


	FY2021	FY2022	FY2023	FY2024
High	67	83	84	88
Low	66	67	93	88
Moderate	170	194	210	181
		_	_	
Very High	3	5	7	2
	225	2.40	20.4	250
Total	306	349	394	359



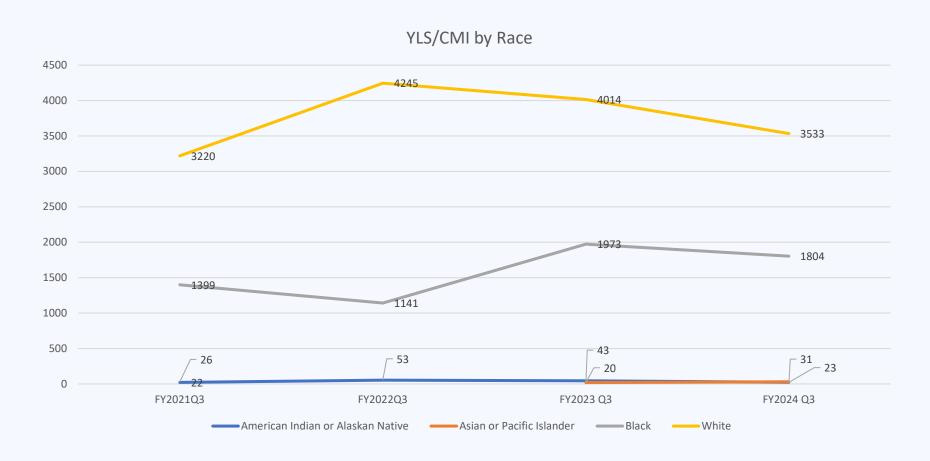
Total number of YLS/CMIs by risk level, (FY2021-FY2024)





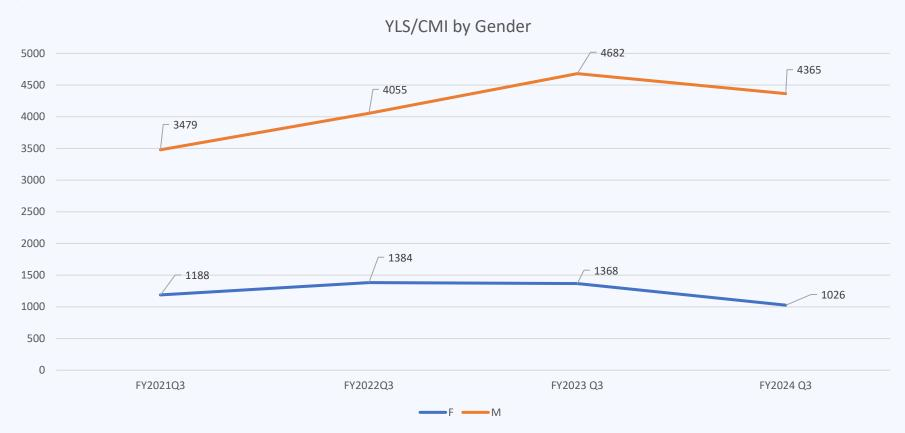


Total number of YLS/CMIs by race (FY2021-FY2024)





Total number of YLS/CMIs by gender (FY2021-FY2024)





Total number of EJJ filed by race, gender, offense type





Total number of sanctions given by supervision type





Total number of youth that received a behavior response by supervision type, race, gender





Total number of incentives given by supervision type









Total number of youth with subsequent adjudication within 24 months after successful diversion completion





Total number of youth supervised on probation who recidivated*









Total number of youth whose probation violation was reported to Court





Total number of youth that probation length was extended.





Total number of youth with successful/unsuccessful discharge from probation

