## **KDOC Overview Presentation to Senate Judiciary Committee**

Presented by KDOC Staff February 5, 2019



### **Vision and Mission**

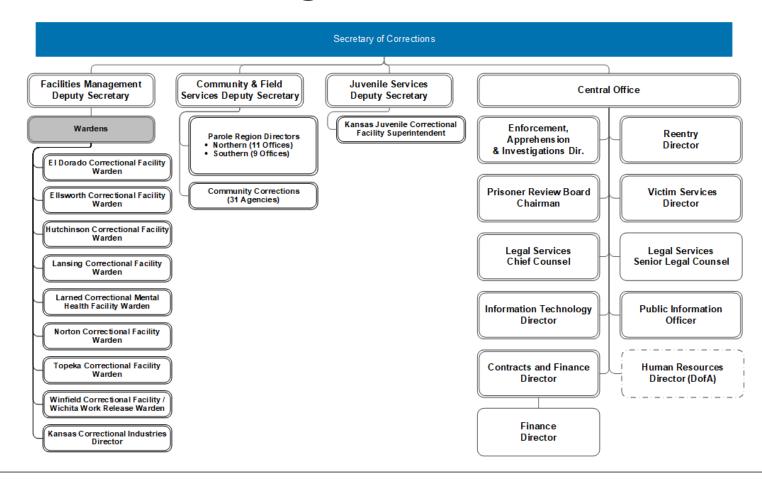
#### **Vision Statement**

A Safer Kansas through effective correctional services.

#### **Mission Statement**

The Department of Corrections, as part of the criminal justice system, contributes to the public safety and supports victims of crime by exercising safe and effective containment and supervision of inmates, by managing offenders in the community and by actively encouraging and assisting offenders to become law-abiding citizens.

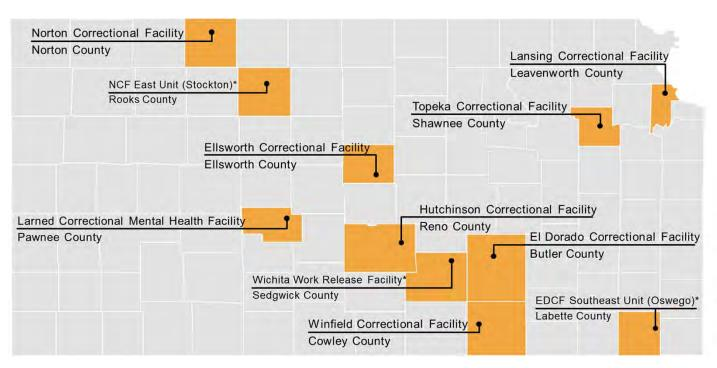
## **KDOC Organizational Chart**



3

### **Facilities Management**

#### **Adult Correctional Facilities**

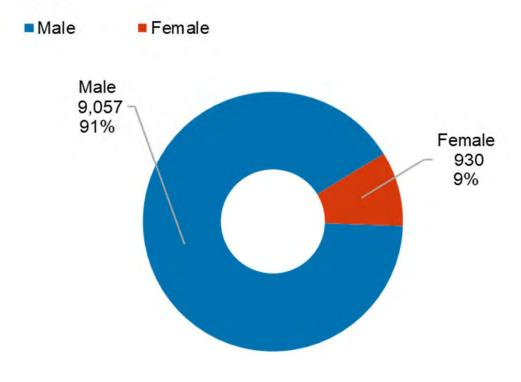


<sup>\*</sup> Parent institutions: Wichita Work Release Facility is under Winfield Correctional Facility. NCF East Unit (Stockton) is under Norton Correctional Facility. EDCF Southeast Unit (Oswego) is under El Dorado Correctional Facility.

## **Facilities Management**

**Adult Correctional Facilities** 

#### Gender



## **Facilities Management**

### **Ellsworth Correctional Facility**

Operating Capacity	913
Population (1-17-2019)	915
Special Management	18
Maximum	11
Medium	774
Minimum	111
Unclassified	1

## **Facilities Management**

### El Dorado Correctional Facility

Operating Capacity	1,955
Population (1-17-2019)	2,013
<ul> <li>Central Unit</li> </ul>	1,318
<ul> <li>Reception and Diagnostic Unit (RDU)</li> </ul>	375
Special Management	235
Maximum	540
Medium	793
Minimum	116
RDU	318
Unclassified	11

Southeast Unit (Oswego)	
262	
222	
39	
1	

## **Facilities Management**

### **Hutchinson Correctional Facility**

Operating Capacity	1,862	
Population (1-17-2019)	1,882	
Special Management	271	
Maximum	326	
Medium	959	
Minimum	326	

## **Facilities Management**

### **Lansing Correctional Facility**

Operating Capacity	1,906
Population (1-17-2019)	1,925
Special Management	111
Maximum	534
Medium	646
Minimum	629
Unclassified	5

## **Facilities Management**

### **Larned Correctional Mental Health Facility**

Operating Capacity	598	
Population (1-17-2019)	569	
Special Management	37	
Maximum	24	
Medium	182	
Minimum	326	

## **Facilities Management**

### **Norton Correctional Facility**

Operating Capacity	913
Population (1-17-2019)	839
Special Management	12
Medium	601
Minimum	226

Stockton Unit	
Operating Capacity	128
Population (1-17-2019)	128
Minimum	128

## **Facilities Management**

Topeka Correctional Facility (All Female Inmates)

903
930
24
63
316
463
42
22

## **Facilities Management**

### Winfield Correctional Facility

Operating Capacity	554	
Population (1-17-2019)	548	
Minimum	548	

Wichita Work Release Facility	
Operating Capacity	250
Population (1-17-2019)	238
Minimum	238

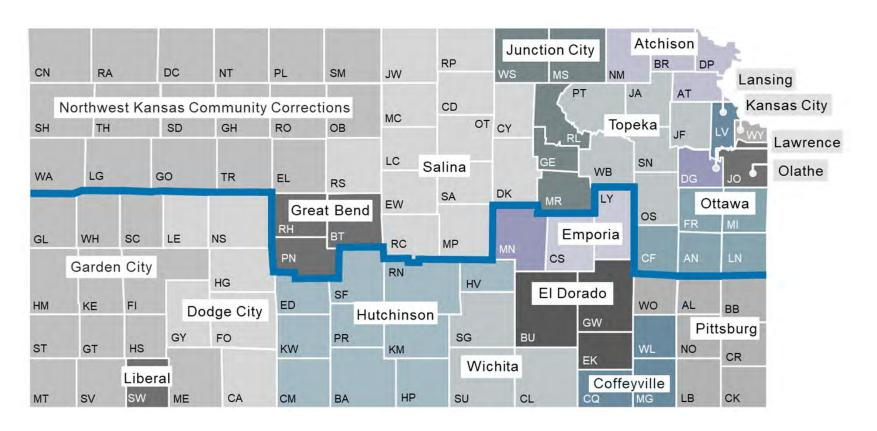
## **Facilities Management**

Non-KDOC Placements (89 Total)

Jackson County Jail	26
Cloud County Jail	57
Johnson County Work Release	2
dult Female Inmates	
Larned State Hospital	

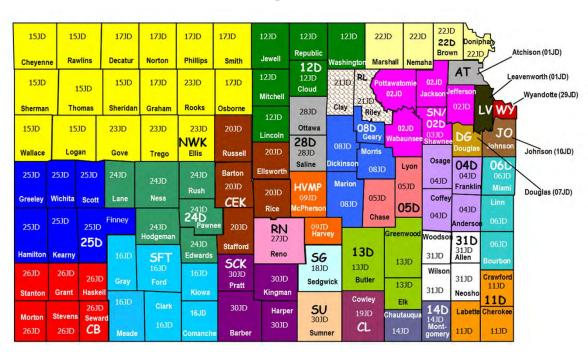
### **Field Services**

#### **Parole Locations**



## **Community Corrections**

#### 31 Agencies



04 - Allison Dickinson

05 - Steve Willis

06 – Cathy Cooper

08 – Chrysann Phipps

11 - Tracy Harris

12 - Wanda Backstrom

13 - Ann Carpenter

22 - Venice Sloan

24 - Denise Wood

25 – Beth Beavers

28 - Annie Grevas

31 - Troy Smith

AT – Shelly Nelson

ii shelly reison

 $CB-Bobby\,Bonner$ 

CEK - Amy Boxberger

CL - Mary Read

DG - Pam Weigand

DO — I am weigand

HVMP - Janet Cagle

JO – Robert Sullivan

LV-Megan Waters

MG – Kurtis Simmons

NWK - John Trembley

RL - Shelly Williams

RN – Randy Regehr

KN – Kalidy Regelli

SCK – Catherine Rohrer

SFT - Pat Klecker

SG - Glenda Martens

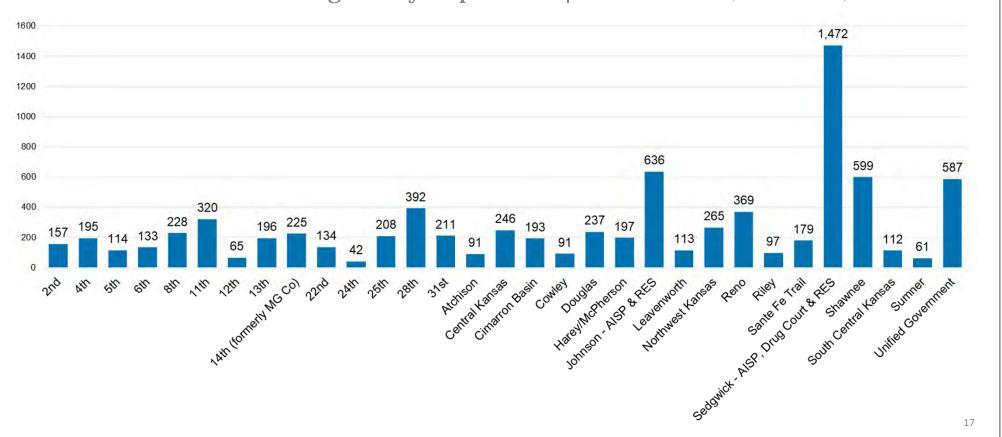
SN/02 - Rebecca Cartmill

SU - Brad Macy

UG - Phil Lockman



12-month Average Daily Population | Total: 8,166 (Dec 2018)



KANSAS DEPARTMENT OF CORRECTIONS **Juvenile Services** Randall Bowman, Deputy Secretary

### **KDOC-Juvenile Services**

#### Juvenile Intake

- 24 hrs. day response to Law Enforcement
- First opportunity to intervene on behalf of alleged Child In Need of Care (CINC) or Juvenile Offender (JO) Needs
- Serve age birth through 17
- FY18: 6,218 CINC and 8,077 JO

### Immediate Intervention

- All misdemeanor youth without prior adjudication
- Informal response to child behavior
- FY18 3,297 served

## **Community Supervision**

- Post Adjudication
   Supervision for youth
   on probation, out of
   home, conditional
   release (=parole)
- Serve age 10-23
- June 30, 2018
   population 882
- January 17<sup>th</sup> population 889

#### Kansas Juvenile Correctional Complex

- Secure confinement (=Prison)
- Serve male and female age 10-22 ½
- Juvenile Offenders and Juveniles Waived to Criminal Justice until age 18
- June 30, 2018 population 225
- January 17<sup>th</sup>
   population 161

### **KDOC-Juvenile Services**

#### **Mission Statement**

The mission of KDOC-Juvenile Services is to promote standards of excellence in juvenile justice by supporting data driven policies and proven approaches delivered in the least restrictive environment possible and equipping families, communities, and partners across the state to best meet the needs of kids

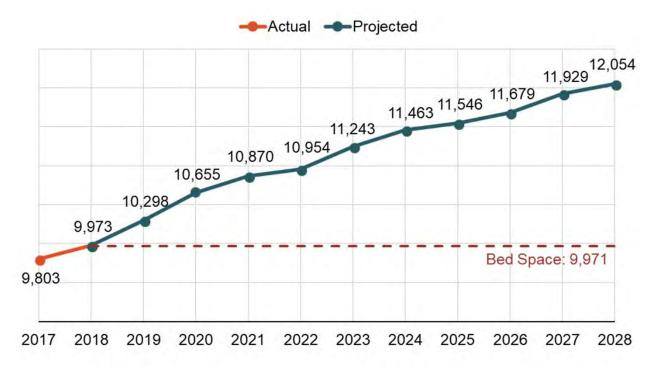
#### **Functions to carryout mission**

- Develop program standards
- Administer state and federal grants
- Provide training
- · Contract for services
- Site visits for contractors and grantees
- Data collection and analysis
- Engage with stakeholders on system needs

- Compliance monitoring of jails and lock-ups
- · Provide technical assistance
- Staff support for collaborative bodies
- Operate the Kansas Juvenile Correctional Complex
  - o Provide a safe environment for juveniles and staff
  - Provide health and behavior health care
  - Run a school and post-secondary opportunities

### **Overall Inmate Population**

FY 2017 thru FY 2028



#### **Beds coming online:**

- Topeka Correctional Facility (July 1, 2019): +80 beds
- Lansing Correctional Facility
   (January 23, 2020): +526 beds

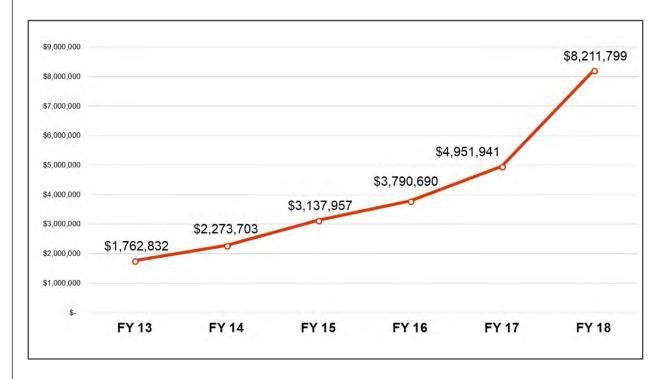
## FY 2020 Shrinkage Impact on Staffing

### Equivalent number of positions held open entire year

		ı	ı	ı	ı
Location	Shrinkage Rate	Amount	# of Positions	Total FTE	% of FTE
Ellsworth	10.5%	\$1,523,444	29	235.0	12.4%
El Dorado	9.1%	\$2,505,419	48	486.0	9.8%
Hutchinson	9.0%	\$2,895,762	55 507.0		10.8%
Lansing	7.3%	\$2,426,316	45	685.0	6.6%
Larned	12.8%	\$1,545,377	29	187.0	15.7%
Norton	13.1%	\$2,204,241	42	264.0	15.9%
Topeka	9.4%	\$1,496,946	29	262.0	10.9%
Winfield	3.3%	\$401,046	8	201.0	3.8%
KJCC	5.0%	\$781,444	14	264.5	5.5%
Parole	6.3%	\$602,652	11 156.0		6.9%
Central Office	5.1%	\$854,284	13	264.8	5.1%
Total		\$17,236,931	323	3,512.3	9.2%

### **Increased Reliance on Overtime**

### **Overtime Expenditures**



Location	FY 2019 Expenditures to Date	FY 2018 Historical to Same	
Ellsworth	\$197,265	\$160,965	
El Dorado	\$1,439,987	\$1,430,114	
Hutchinson	\$1,497,968	\$961,384	
Lansing	\$1,146,702	\$1,244,959	
Larned	\$241,771	\$252,840	
Norton	\$459,964	\$495,901	
Topeka	\$343,923	\$215,681	
Winfield	\$76,770	\$63,687	
KJCC	\$200,158	\$174,262	
Total	\$5,604,508	\$4,999,794	

### **KDOC Staff**

#### Pay

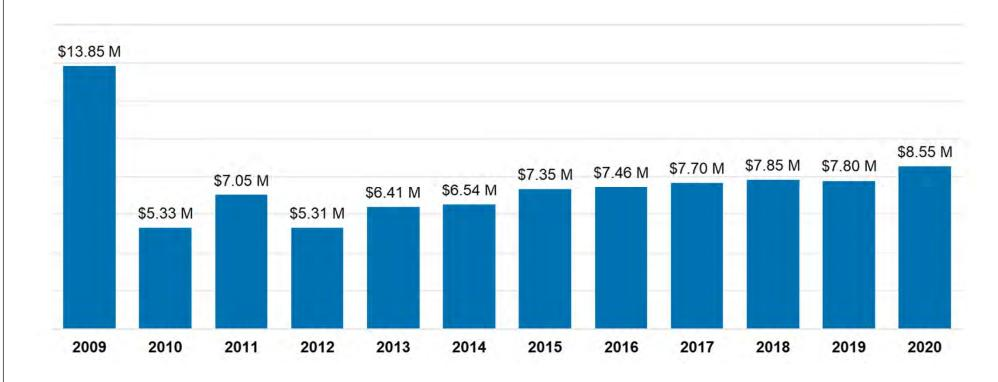
### 30-year wage index comparison utilizing social security wage index

- The wage index puts pay from past years into today's dollars
- This is based on starting hourly pay only and does not consider step increases that were provided in previous years or any other type of longevity pay or bonus.

	1987 Starting Pay	2017 Social Security Wage Index	1987 pay in 2017 Dollars	Actual 2017 Pay	Current Starting Pay
<b>Corrections Officer</b>	\$7.58	\$2.64	\$20.01	\$14.66 (\$15.75 EDCF)	\$15.75
Parole Officer I	\$10.17	\$2.64	\$26.85	\$16.56	\$17.39
Corrections Counselor I	\$10.17	\$2.64	\$26.85	\$16.56	\$17.39

### **Offender Programs**

Governor Recommendations FY 2009 thru FY 2020



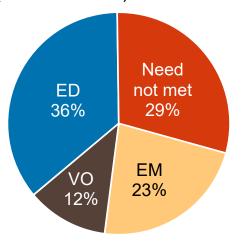
### Recidivism (Risk) Reduction

**Unmet Program Needs** 

Of offenders released in 2018 who were assessed as needing:

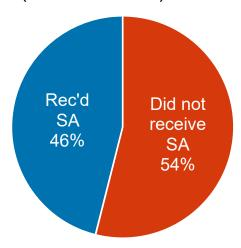
#### **Education/Employment Programming**

29% (928 offenders) did not receive it



#### **Substance Abuse Programming**

54% (1883 offenders) did not receive it



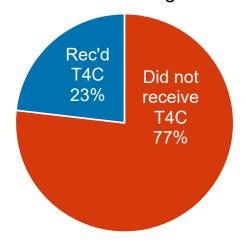
### Recidivism (Risk) Reduction

**Unmet Program Needs** 

Of offenders released in 2018 who were assessed as needing:

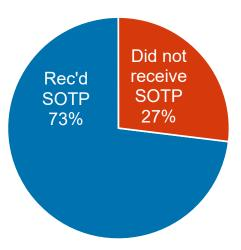
#### Thinking for a Change (T4C)

77% (2,664 offenders) who were classified as high risk for criminal thinking did not receive it



#### **Sex Offender Treatment (SOTP)**

27% (55 managed as sex offenders) did not receive it



### **System Under Stress**

#### **Stressors**

- Too many inmates, too little space
- Staffing issues
  - Burnout from overtime
  - Pay inadequate to be competitive in market
  - o Insurance and retirement benefits
- Outdated or missing safety equipment
- Caseload size
- Churning of inmates in system

# **KDOC Correctional Facility Disturbances & Staff Batteries**

## **System Under Stress**


El Dorado Correctional Facility Disturbance June 29, 2017








### **System Under Stress**







## **System Under Stress**







## **System Under Stress**







## **System Under Stress**







## **System Under Stress**

El Dorado Correctional Facility Disturbance July 1, 2018







## **System Under Stress**

El Dorado Correctional Facility Disturbance July 1, 2018







## **System Under Stress**









## **System Under Stress**







## **System Under Stress**





## **System Under Stress**







## **System Under Stress**





## **System Under Stress**





## **System Under Stress**





## **System Under Stress**





#### **System Under Stress**





## **System Under Stress**





## **System Under Stress**





## **System Under Stress**







Ellsworth: March 2015



Hutchinson: September 2015

# **System Under Stress**



Larned: January 2016



Ellsworth: January 2016



Ellsworth: January 2016

#### **System Under Stress**



Larned: August 2016



Larned: May 2017




Larned: May 2017

## **System Under Stress**

**Staff Batteries** 



El Dorado: May 2017



Hutchinson: Nov. 2017



El Dorado: March 2018

## **System Under Stress**







El Dorado: Oct. 2018

El Dorado: Oct. 2018

El Dorado: Oct. 2018