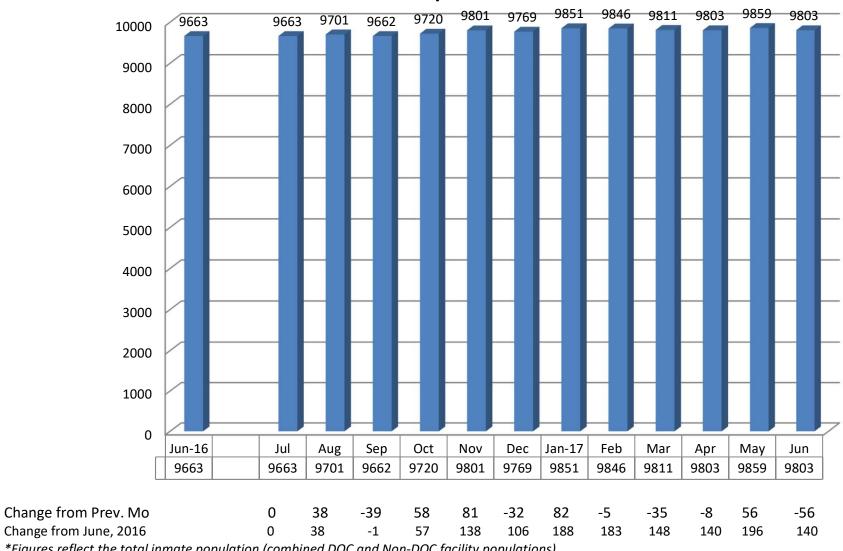
Kansas Department of Corrections Graphic Highlights -- Monthly Offender Population Report (June 2017)

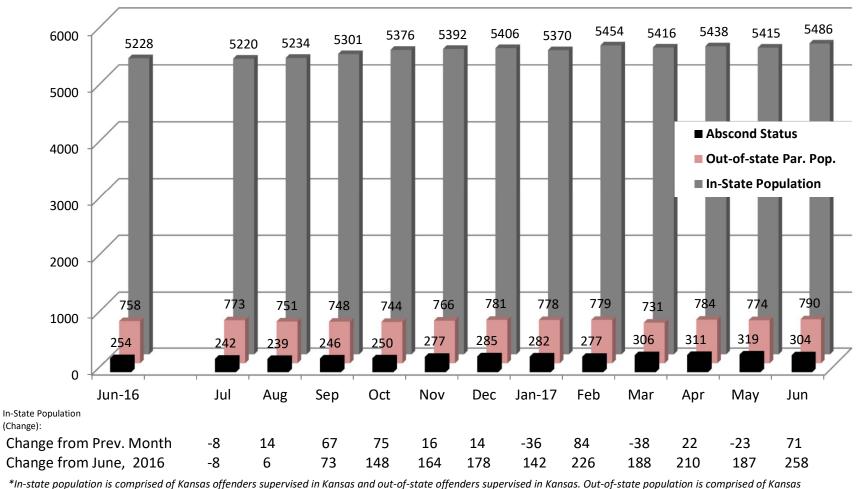
End-of-Month Inmate Population: FY 2017 To-Date



Change from June, 2016 *Figures reflect the total inmate population (combined DOC and Non-DOC facility populations)

Kansas Department of Corrections Graphic Highlights -- Monthly Offender Population Report (June 2017)

Components of the End-of-Month Population Under Post-Incarceration Management: FY2017



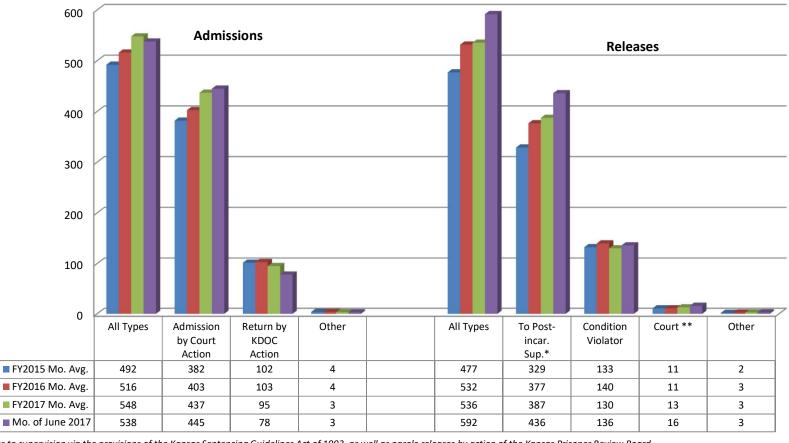
^{*}In-state population is comprised of Kansas offenders supervised in Kansas and out-of-state offenders supervised in Kansas. Out-of-state population is comprised of Kansas offenders supervised out-of-state. Those on abscond status have active warrants (whereabouts unknown)

Note: The number of parole offenders drastically reduced in August due to the Justice Reinvestment Initiative which you may read more about at the following website: http://www.doc.ks.gov/victim-services/justice-reinvestment

Kansas Department of Corrections

Graphic Highlights -- Monthly Offender Population Report (June 2017)

Number of Admission and Release Events Per Month (by Major Category): Comparison of FY 2015, FY 2016, & FY 2017 Monthly Averages with Current Month's Totals



^{*} Includes releases to supervision via the provisions of the Kansas Sentencing Guidelines Act of 1993, as well as parole releases by action of the Kansas Prisoner Review Board.

Note: Returned from court appearance is included in the All Types <u>Admission</u> total; returned from escape are included in the All Type <u>Releases</u> total but not its own personal category and Inter-Jurisdictional transfers are included in the All Types <u>Releases</u> total (included in chart).

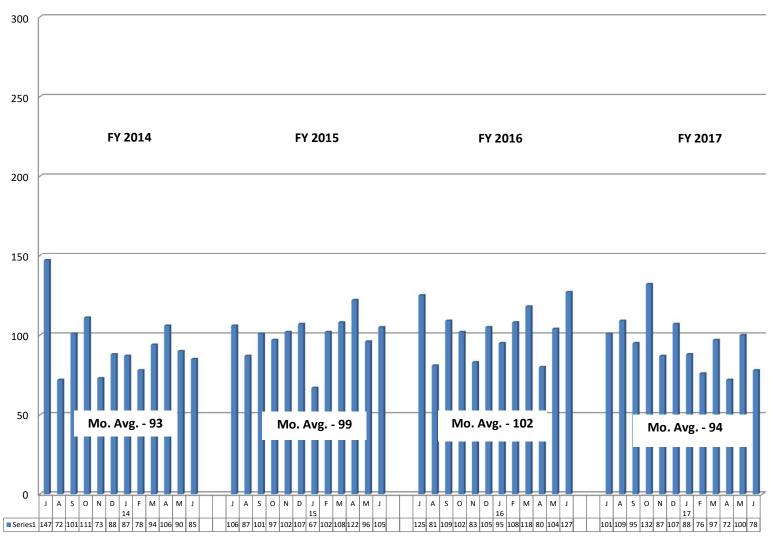
Note: Number of escapees and Non-Violator Return - No New Sentence is not included in the Admissions

^{**}Figure can be a negative number for a particular month [since it is based on the total number whose last exit for the period (fiscal year to date) was via "out-to-court" minus the previous month's total, which can be a smaller or greater number].

Kansas Department of Corrections

Graphic Highlights -- Monthly Offender Population Report (June 2017)

Number of Return Admissions for Condition Violations by Month: FY2014 - FY2017*



^{*}Total number of admissions for violation of the conditions of release (no new sentence).

^{**}The average number of escapees returned has been excluded in the average - which is 1 offender.

Kansas Department of Corrections End-of-Month Offender Population Report: June 2017 (Month 12, FY 2017)

Table 1 Number of Inmates Confined and Average Daily Population: FY 2016 and FY 2017

	Number Confined			Average Daily Population***			
Correctional Facility	5/31/2017	6/30/2017	Change	FY 2016	FY 2017	Change	
KDOC Facilities							
Lansing: Total	2,212	2,067	-145	2,403	2,328	-75	
Central	1,596	1,449	-147	1,797	1,714	-83	
East	616	618	2	605	613	8	
** South (Osawatomie)			0			0	
Hutchinson: Total	1,873	1,809	-64	1,853	1,861	8	
Central	1,098	1,034	-64	1,083	1,089	6	
East	492	491	-1	491	491	0	
South Work Release	264 19	263 21	-1 2	236 43	252 30	16 -13	
Work Release			2		30		
El Dorado: Total	1,819	1,892	73	1,544	1,657	113	
Central (General Population)	1,157	1,204	47	926	1,002	76	
Central - RDU	402	429	27	364	398	34	
South-East	260	259	-1	255	257	2	
Topeka: Total	862	854	-8	812	845	33	
Central (General Population)	514	555	41	557	481	-76	
RDU	330	275	-55	235	347	112	
* Federal Inmates	40	24	0	20	40	0	
Work Release	18	24	6	20	18	-2	
Norton: Total	835	878	43	812	826	14	
Central	707	750	43	703	708	5	
** East (Stockton) re-opened 9-2010	128	128	0	109	118	9	
Ellsworth	909	896	-13	896	905	9	
General Population	909	896	-13	896	905	9	
Work Release			0			0	
Winfield: Total	804	791	-13	782	792	10	
Central	553	543	-10	547	546	-1	
Wichita Work Release	251	248	-3	235	246	11	
Larned CMHF (Total)	435	502	67	428	433	5	
Central	154	215	61	151	152	1	
West	281	287	6	277	280	3	
Work Release			0			0	
Subtotal: KDOC Facilities	9,749	9,689	-60	9,530	9,647	117	
Non-KDOC Facilities							
Larned State Hospital	42	43	1	93	42	-51	
Contract Jail Placement [County]	63	64	1	86	68	-18	
Contract Placement [Out-of-state]			0			0	
** Labette CCC			0			0	
Johnson County Res. Center (WR)	5	7	2	3	3	0	
Subtotal: Non-KDOC Facilities	110	114	4	182	113	-69	
Total: All Facilities/Placements	9,859	9,803	-56	9,712	9,760	48	
Female Population (included in totals abo	li ove)						
Topeka	862	854	-8	812	845	33	
Winfield (WWR)			Ö			0	
Contract Jail (Jo. Co. Res. Center)			0			0	
Larned State Hospital	7	7	0	8	8	0	
** Labette CCC			0			0	
Subtotal: Females	869	861	-8	820	853	33	

^{*} Federal inmates housed at TCF under contract between the Federal Bureau of Prisons and the Kansas Department of Corrections.

^{**} Housing unit closed (or placement option removed) during FY 2009 because of budget constrictions. NCF-East (Stockton) re-opened 9-2010.
*** Average Daily Population (ADP) columns: Because of rounding, the sum of the units might not equal the total for the facility. And, the sum of the facilities might not equal the grand total.

Kansas Department of Corrections End-of-Month Offender Population Report: June 2017 (Month 12, FY 2017)

Table 2
Total Admission and Release Events: FY 2015, FY 2016, and FY 2017

Type of Admission		Total Admissions			Avg. Number Per Month		
		FY 2016	FY 2017	FY 2015	FY 2016	FY 2017	
Admissions by Court Action:							
New Court Commitment	1,862	1,930	2,033	155.2		169.4	
*Sanction from Probation (CC)	692	1,003	1,191	57.7	83.6	99.3	
Probation Violator, No New Sentence	1,319	1,178	1,226	109.9		102.2	
Probation Violator, New Sentence	331	331	340	27.6	27.6	28.3	
Probation Violator, New Conviction	168	188	182	14.0		15.2	
Parole Violator, New Sentence	144	144	195	12.0	12.0	16.3	
Parole to Detainer, New Sentence	26	28	28	2.2		2.3	
Non Violator Return, New Sentence	7	49	48	0.6	4.1	4.0	
Parole Violator, Pending New Sentence	35	1	1	2.9	0.1	0.1	
Subtotal: Court Commitments	4,584	4,852	5,244	382.0	404.3	437.0	
Return from Court Appearance	79	94	78	6.6	7.8	6.5	
Subtotal: Admission by Court Action	4,663	4,946	5,322	388.6	412.2	443.5	
Return by KDOC Action:							
Parole Violator, No New Sentence	1,214	1,236	1,200	101.2		100.0	
Cond Rel Viol No New Sentence	5	1	1	0.0		0.1	
Non Violator Return No New Sentence	3	-	4	0.0		0.3	
Return from Escape	8	1	11	0.7		0.9	
Par/CR/PRS/ Adm. HoldPoss. Vio.	-	-		0.0		0.0	
Subtotal: Return by KDOC Action	1,230	1,238	1,216	102.5	103.2	101.3	
Inter-jurisdictional Transfer:							
Interstate/Federal Compact Received	8	15	6	0.7	1.3	0.5	
Kansas Inmate Returned from Another Jurisdiction		29	32	3.1	2.4	2.7	
Subtotal: Inter-jurisdictional Transfer		44	38	3.8	3.7	3.2	
Total: All Types of Admission	5,938	6,228	6,576	494.8	519.0	548.0	

Note: Totals may be slightly off when comparing to page 3 due to rounding.

Source: KDOC computerized report PGM-ISR0445.

^{*}Sanctions 120 days or less is 727 offenders; Sanctions 180 days or greater is 464 offenders

Kansas Department of Corrections End-of-Month Offender Population Report: June 2017 (Month 12, FY 2017)

Table 2 (continued) Total Admission and Release Events: FY 2015, FY 2016, and FY 2017

Type of Release		Total Releases			Avg. Number Per Month		
		FY 2016	FY 2017	FY 2015	FY 2016	FY 2017	
Release to Post-incarceration Supervision**	3,948	4,521	4,649	329.0	376.8	387.4	
Conditional Release	-	-		0.0	0.0	0.0	
Expiration of Sentence	1,590	1,678	1,561	132.5	139.8	130.1	
Commutation or Pardon	-	-		0.0	0.0	0.0	
Inter-jurisdictional Transfer: Kansas Inmate Released for Housing Interstate/Fed. Inmate Released to Sending Juris.	16 13	14 4	9 13	1.3 1.1	1.2 0.3		
Subtotal: Inter-jurisdictional Transfer	29	18	22	2.4	1.5	1.8	
Court-ordered Release: Probation Returned Parolee Placed on Probation	6	7	7	0.5	0.6	0.6	
Released on Appeal Bond Released for Court Appearance Other Final Release by Court Order	3 113 9	7 102 14	6 137 4	0.3 9.4 0.8	0.6 8.5 1.2		
Subtotal: Court-ordered Release	131	130	154	10.9	10.8	12.8	
Escape	5	4	9	0.4	0.3	0.8	
Death (All Causes)	23	31	33	1.9	2.6	2.8	
Total: All Types of Release	5,726	6,382	6,428	477.2	531.8	535.7	

^{*} Certain types of transactions involving known temporary exits from a correctional facility have been excluded from the body of the table (release to court/return from court--1513 in FY2015, 1497 in FY2016, and 1460 in FY2017).

Note: Totals may be slightly off due to rounding when comparing to page 3

^{**} Includes releases to post-incarceration supervision via the provisions of the Kansas Sentencing Guidelines Act of July 1993, as well as parole releases by action of the Kansas Prisoner Review Board.

Kansas Department of Corrections End-of-Month Offender Population Report: June 2017 (Month 12, FY 2017) Table 3

Distribution of Inmate Population by Type of Latest Admission: Comparison of May 31st, 2017 and June 30th, 2017

Note. The information presented here pertains to the <u>inmate population</u> on the specified dates and not to admissions during the period.

Type of Admission [Latest Admission Per Master Record]		*Number of Inmates			
Admission		5/31/2017	31/2017 6/30/2017 Diff		
Code [OMIS]	Admission Description		May minus J		
	Admission by Court Action:				
010-1010	New Court Commitment	6,453	6,456	3	
010-1022	Sanction from Probation	150	137	(13)	
010-2010	Probation Violator, No New Sentence	1,021	1,004	(17)	
010-2020	Probation Violator, New Sentence	686	672	(14)	
010-2022	Probation Violator, New Conviction	182	179	(3)	
020-1020	Parole Violator, New Sentence	624	629	5	
020-1025	Parole to Detainer, New Sentence	45	48	3	
020-1022	Parole Violator, Pending New Sentence	2	2	-	
020-2020	Conditional Release Violator, New Sentence	21	21	-	
020-6020	Non-violator Return, New Sentence	43	39	(4)	
	Subtotal: Latest Adm. as Court Commitment	9,227	9,187	(40)	
	Return by KDOC Action:				
020-1010	Parole Violator, No New Sentence	549	535	(14)	
020-2010	Conditional Release Violator, No New Sentence	12	12	-	
020-5010	Return from Escape	-	-	-	
020-6010	Non-violator Return, No New Sentence	2	1	(1)	
050-1010	Par/CR/PRS/ Adm. HoldPoss. Vio.	1	1	-	
	Subtotal: Latest Adm. as Return by KDOC Action	564	549	(15)	
	Inter-jurisdictional Transfer:				
010-4010	Interstate/Federal Compact Received	66	66	-	
020-3010	Kansas Inmate Returned from Another Jurisdiction	2	2	-	
	Subtotal: Latest Adm. as Inter-jurisdictional Transfer	68	68	-	
	Total: All Types of Admission	9,859	9,804	(55)	

^{*}The SAS end-of-month population figure sometimes varies slightly from the OMIS population report because the SAS file is generated at a different time of day than the OMIS population report.

Kansas Department of Corrections Graphic Highlights -- Monthly Offender Population Report (June 2017)

Number of Admissions for Probation Sanctions by Month: FY2015 - FY2017

